

1W isolated DC-DC converter in SIP package
Ultra-wide input and regulated single/dual output







EN62368-1

BS EN62368-1

RoHS

FEATURES

- Ultra-wide input voltage range (8:1)
- High efficiency up to 74%
- No-load power consumption as low as 0.12W
- I/O isolation test voltage 3k VDC
- Operating ambient temperature range: -40°C to +105°C
- Input under-voltage protection, output short-circuit, over-current protection
- Industry standard pin-out

UWE/F_S-1WR3 series of isolated 1W DC-DC converter products with an ultra-wide 8:1 input voltage range. They feature efficiencies of up to 74%, 3000VDC input to output isolation, operating ambient temperature range of -40 $^{\circ}$ C to +105 $^{\circ}$ C, input under-voltage protection, output short circuit, over-current protection and they are widely used in applications such as medical care, industrial control, electric power, instruments and communication fields.

Selection (Suide						
Certification	Part No.	Input Voltage (VDC)		Output		Full Load	Capacitive
		Nominal (Range)	Max. ^①	Voltage(VDC)	Current (mA) Max.	Efficiency [®] (%) Min./Typ.	Load [®] (µF)Max.
	UWE1205S-1WR3	12 (4.5-36)	40	±5	±100	69/71	220
EN/BS EN	UWE1212S-1WR3			±12	±42	72/74	150
	UWE1215S-1WR3			±15	±33	72/74	68
	UWF1205S-1WR3			5	200	69/71	470
	UWF1209S-1WR3			9	111	69/72	220
	UWF1212S-1WR3			12	83	72/74	330
	UWF1215S-1WR3			15	67	72/74	220

Note:

- ① Exceeding the maximum input voltage may cause permanent damage;
- 2 Efficiency is measured at nominal input voltage and rated output load;
- 3 The specified maximum capacitive load value for positive and negative output is identical.

Input Specifications					
Item	Operating Conditions	Min.	Тур.	Max.	Unit
Innut Current (full lead / ne lead)	5V/±5V output		117/10	121/15	mA
Input Current (full load / no-load)	Others	-	116/10	121/15	
Reflected Ripple Current			50		
Surge Voltage (1sec. max.)		-0.7		50	
Start-up Voltage				4.5	VDC
Input Under-voltage Protection		2.5	3.5		
Input Filter	out Filter Capacitance Filter				
Hot Plug Unavailable					

Output Specifications						
Item	Operating Conditions	Min.	Тур.	Max.	Unit	
Output Voltage Accuracy	0% -100% load			±l	±3	
Line Description	Full load, the input voltage is from low to high	Vo1			±0.5	%
Line Regulation		Vo2		-	±1	

MORNSUN®

MORNSUN Guangzhou Science & Technology Co., Ltd.

DC/DC Converter

UWE/F_S-1WR3 series

MORNSUN®

L I.D I II	5% -100% load		Vo1			±l	- %
Load Regulation			Vo2		-	±1.5	
Cross Regulation	Dual output, Vo1 load at 50%, Vo2 load at range of 25%-100%			-	±5		
Transient Recovery Time				-	300	500	μs
Transient Response Deviation	25% load step change, nominal input voltage	5V/ ±5V o	utput	-	±5	±8	O/
	normalinpar vonago	Others		-	±3	±5	%
Temperature Coefficient	Full load			-	-	±0.03	%/ °C
Ripple & Noise [®]	20MHz bandwidth, 5% -100% load				60	100	mVp-p
Over-current Protection	l		110	-	300	%lo	
Short-circuit Protection	Input voltage range				Continuous,	self-recovery	,
Nata.							

Note:

①Under 0% -5% load conditions, ripple & noise does not exceed 5%Vo. The "parallel cable" method is used for ripple and noise test, please refer to DC-DC Converter Application Notes for specific information.

Item	Operating Conditions	Min.	Тур.	Max.	Unit
Isolation	Input-output Electric Strength test for 1 minute with a leakage current of 1mA max.	3000	\		VDC
Insulation Resistance	Input-output insulation at 500VDC	1000			MΩ
Isolation Capacitance	Input-output capacitance at 100kHz/0.1V		40		рF
Operating Temperature	See Fig. 1	-40		+105	°C
Storage Humidity	Without condensation	5		95	%RH
Storage Temperature		-55		+125	
Pin Soldering Resistance Temperature	Soldering spot is 1.5mm away from case for 10 seconds			+300	$^{\circ}$
Vibration		10-15	OHz, 5G, 0.75	mm. along X,	Y and Z
Switching Frequency *	PWM mode	_	300		kHz
MTBF	MIL-HDBK-217F@25℃	1000			k hour

Physical Specifications

Case Material Black plastic; flame-retardant and heat-resistant (UL94-V0)

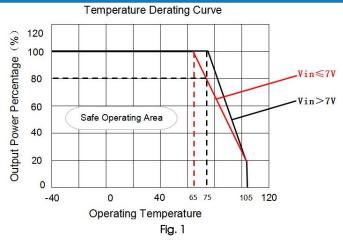
Package Dimensions 22.00 × 9.50 × 12.00 mm

	· · · · · · · · · · · · · · · · · · ·
Package Dimensions	22.00 × 9.50 ×12.00 mm
Weight	4.6g (Typ.)
Cooling Method	Free air convection

Electrom	agnetic Co	ompatibility (EMC		
Emissions	CE	CISPR32/EN55032	CLASS B (see Fig.3-2) for recommended circuit)	
ETTISSIONS	RE	CISPR32/EN55032	CLASS B (see Fig.3-2) for recommended circuit)	
	ESD	IEC/EN61000-4-2	Contact ±6kV	perf. Criteria B
	RS	IEC/EN61000-4-3	10V/m	perf. Criteria A
Immunity	EFT	IEC/EN61000-4-4	±2kV (see Fig.3-1) for recommended circuit)	perf. Criteria B
	Surge	IEC/EN61000-4-5	line to line ±2kV (see Fig.3-①for recommended circuit)	perf. Criteria B
	CS	IEC/EN61000-4-6	3 Vr.m.s	perf. Criteria A

MORNSUN®

Typical Characteristic Curve

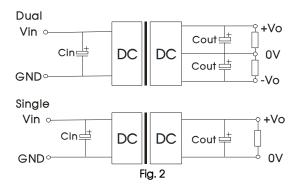


Design Reference

1. Typical application

All the DC/DC converters of this series are tested according to the recommended circuit (see Fig. 2) before delivery.

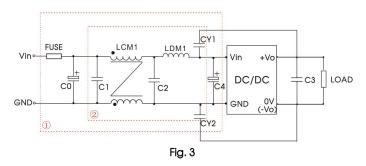
If it is required to further reduce input and output ripple, properly increase the input & output of additional capacitors Cin and Cout or select capacitors of low equivalent impedance provided that the capacitance is no larger than the max. capacitive load of the product.



Parameter description:

Single Vout	Cout	Cin	Dual Vout	Cout	Cin
(VDC)	(µF)	(µF)	(VDC)	(µF)	(µF)
5/9/12/15	22 (25V)	100 (50V)	±5/±12/±15	22 (25V)	100 (50V)

2. EMC compliance circuit



Notes: For EMC tests we use Part \odot in Fig. 3 for immunity and part \oslash for emissions test. Selecting based on needs.

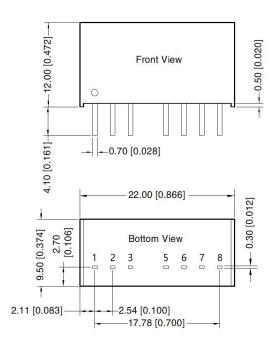
Parameter description:

Model	Vin: 12V
FUSE	Select fuse value according to actual input current
C0	1000µF/50V
C4	100µF/50V
C1/C2	4.7µF/50V
C3	22µF/50V
LCM1	2.2mH, recommended to use MORNSUN's FL2D-10-222
LDM2	4.7µH
CY1/CY2	1nF/3kV

- 3. The products do not support parallel connection of their output
- 4. For additional information please refer to DC-DC converter application notes on www.mornsun-power.com



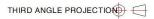
Dimensions and Recommended Layout

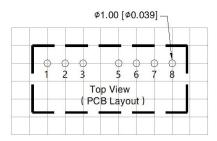


Note:

Unit: mm[inch]

Pin section tolerances: $\pm 0.10[\pm 0.004]$ General tolerances: $\pm 0.50[\pm 0.020]$





Note: Grid 2.54*2.54mm

	Pin-Out						
Pin	Single	Dual					
1	GND	GND					
2	Vin	Vin					
3	NC	NC					
5	NC	NC					
6	+Vo	+Vo					
7	OV	OV					
8	NC	-Vo					

NC: Not available for electrical connection

Note:

- 1. For additional information on Product Packaging please refer to www.mornsun-power.com, packaging number: 58210004;
- 2. The maximum capacitive load offered were tested at input voltage range and full load;
- 3. Unless otherwise specified, parameters in this datasheet were measured under the conditions of Ta=25°C, humidity<75%RH with nominal input voltage and rated output load;
- 4. All index testing methods in this datasheet are based on company corporate standards;
- 5. We can provide product customization service, please contact our technicians directly for specific information;
- 6. Products are related to laws and regulations: see "Features" and "EMC";
- 7. Our products shall be classified according to ISO14001 and related environmental laws and regulations, and shall be handled by qualified units.

Mornsun Guangzhou Science & Technology Co., Ltd.

Address: No. 5, Kehui St. 1, Kehui Development Center, Science Ave., Guangzhou Science City, Huangpu District, Guangzhou, P. R. China Tel: 86-20-38601850 Fax: 86-20-38601272 E-mail: info@mornsun.cn www.mornsun-power.com