MORNSUN®

350W isolated DC-DC converter with ultra-wide, ultra-high 300 -1500VDC input for Renewable Energy















FEATURES

- Input voltage up to 1700VDC (Transient, duration: 10s)
- Ultra-wide input voltage range of 300 1500VDC (Minimum start-up voltage 400VDC)
- Industrial grade operating temperature -40°C to +85°C (Work available for transient under full load at $+85^{\circ}$ C)
- High I/O isolation voltage up to 4000VAC
- High efficiency, low ripple & noise
- High reliability, long lifespan
- Input under-voltage protection, input reverse polarity protection, over-temperature protection, output short circuit, over-current, over-voltage protection
- Operating up to 5000m altitude
- 5 years warranty (Intermittent working)
- Safety according to CSA-C22.2 No.107.1

PV350-29Bxx-TR is a regulated DC-DC series converter with an ultra-wide and ultra-high DC input of 300-1500VDC, which design based on standard of CSA-C22.2 No. 107.1, EN/IEC62109, UL1741. The products feature high efficiency, high reliability, high insulation and a high level of safety protection. It is widely used in renewable energy industries, such as solar tracker system. The converters provide multiple protection features and guarantee stable and safe operating environments even under abnormal working conditions. For extremely harsh EMC environment, we recommend using the application circuit show in Design Reference of this datasheet.

Selection (S uide					
Certification	Part No.*	Output Power**	Nominal Output Voltage and Current (Vo/Io)	Output Voltage Adjustable Range ADJ (V)	Efficiency at 1100VDC (%) Typ.	Capacitive Load (µF) Max.
	PV350-29B24-TR	350.4W	24V/14.6A	21.6-26.4		2200
UL/EN/IEC	PV350-29B28-TR	350.0W	28V/12.5A	25.2-30.8	92	1500
	PV350-29B32-TR	350.4W	32V/10.95A	28.8-35.2		1500
	"W" for wire output vers arallel connection to inc		wer, please consult Mornsun FA	E for solution.		

ltem	Operating Conditions	Min.	Тур.	Max.	Unit	
	Transient (10s)			1700	\/D0	
Input Voltage Range	Minimum start-up voltage 400VDC	300		1500 VI		
	300VDC		-	2		
Input Current	1100VDC		-	0.75		
	1500VDC			0.6	Α	
Inrush Current	1500VDC		300	_		
Innuit Under voltage Protection	Lockout activation range	240		295	1/00	
nput Under-voltage Protection	Lockout deactivation range	365		405	VDC	
nput Reverse Polarity Protection			Avai	lable		
External Input Fuse		6A/1500VDC, required				
Hot Plug	Unavailable					

Output Specifications						
Item	Operating Conditions		Min.	Тур.	Max.	Unit
Output Voltage Accuracy	Full load, constant voltage mo	Full load, constant voltage mode		±2		
Line Regulation	Rated load			±1		%
Load Regulation	0% - 100% load			±2		
Ripple & Noise*	20MHz bandwidth (peak-to-pe	eak value)			300	mV
Temperature Coefficient			-	±0.02		%/℃
Instantaneous overload capability**	Full voltage range, for 1s		150%lo	200%lo		_
Over a smart Protection	All laws through a resource	Normal temperature, high temperature	110% - 300% Io, hiccup, constant current lasts for 1s before turn off, self-recovery			
Over-current Protection	All input voltage range Low temperature		≥110% Io, hiccup, constant current lasts for 1s before turn off, self-recovery			
Short Circuit Protection	Recovery time < 15s after the	short circuit disappear.		Hiccup, constant current lasts for 1s before turn off, continuous, self-recovery		
	24V output 28V output		≤35VDC			
Over-voltage Protection			≤40VDC	Output voltage clamp or hicc		
	32V output		≤45VDC			
Over-temperature Protection***			Outpu	out voltage turn off, self-recovery		
Minimum Load			0		_	%
Hold-up Time	Room temperature, full load	1100VDC input		8	_	ms
Start-up Delay Time****	Room temperature	400VDC-1500VDC		3	5	s

Note: *The "Tip and barrel method" is used for ripple and noise test, please refer to PV Converter Application Notes for specific information;

^{****}Input voltage range (400VDC-1500VDC), full output load range (The cooling-time between input power-off and power-on again is greater than 15s).

Item		Operating Conditions		Min.	Тур.	Max.	Unit
	Input - output			4000			
Isolation	Input - PE	Electric Strength Test fo	4000	-		VAC	
	Output - PE	leakage current <10	4000	-			
Insulation Type				Primary o		dary meet r ation	einforced
Insulation Resistance	Input - output	500VDC		50			MΩ
Operating Tem	perature			-40		+85	°C
Storage Tempe	erature			-40		+85	
Storage Humid	lity					95	%RH
		-40°C to 0°C	300-400VDC	0.50			
		+50°C to +70°C	300-400VDC	2.50			%/ °C
		+55°C to +70°C	400-1400VDC	3.33			
		+50°C to +70°C	1400-1500VDC	2.50			
Power Derating	g	+70°C to +85°C	300-1500VDC	3.00			
		300-400VDC		0.20			0/ A/DO
		1400-1500VDC		0.20			%/VDC
		3000- 5000m		10.00			%/Km
Switching Frequency					65	-	kHz
Safety Standard					BS EN62109	fety approv 9-1 (Report) 22.2 No.107	;
MTBF					MIL-HDBK-217F@25°C≥ 300,000 h		

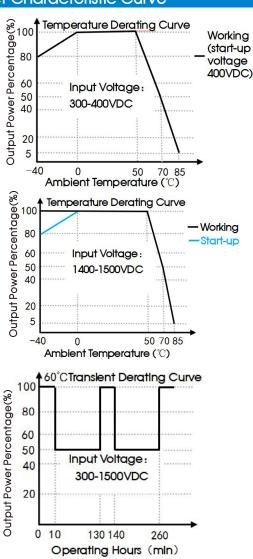
^{**}When the output current is less than the trigger point of the over-current protection, the normal output can be maintained. When the output current is greater than the trigger point of the over-current protection, the output voltage will drop with the increase of the current, which belongs to the normal working mode; the over-current can be restored within 1s is normal working state, otherwise it enters the hiccup state of overcurrent protection, which belongs to the normal protection mode. It is suitable for short-term high-current applications such as closing coils and capacitors;

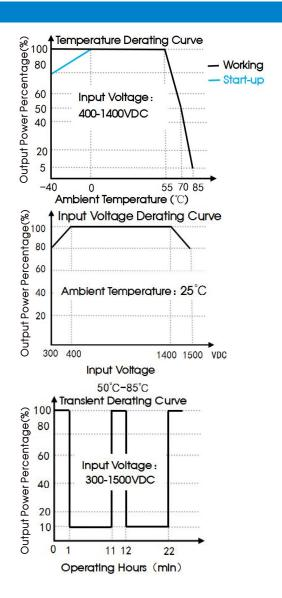
^{***}Output voltage turn off, self-recovery after fault conditions is removed;

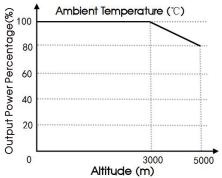
Mechanical Specifications		
Case Material	Metal	
Dimensions	215.00 x 125.00 x 50.00mm	
Weight	1500g (Typ.)	
Cooling Method	Free air convection	

Electron	nagnetic Comp	atibility (EMC)		
	CE	CISPR32/EN55032	CLASS A	
Emissions*	RE	CISPR32/EN55032	CLASS A	
	ESD	IEC/EN61000-4-2	Contact ±6KV/Air ±8KV	Perf. Criteria A
	RS	IEC/EN61000-4-3	10V/m	Perf. Criteria A
Immunity	EFT	IEC/EN61000-4-4	±4KV	Perf. Criteria A
	Surge	IEC/EN61000-4-5	Line to line ±1KV/line to ground ±2KV	Perf. Criteria A
	CS	IEC/EN61000-4-6	10Vr.m.s	Perf. Criteria A
J	conduction and radiation errite or nanocrystalline mo	•	d new interference brought by the input line, it is necessary to co	ver the input line with

Product Characteristic Curve

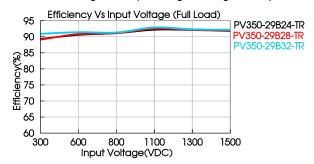


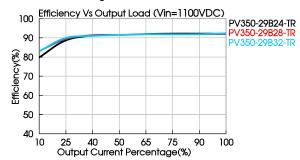




Note: ① With an input between 300 -400VDC/1400 -1500VDC, the output power of PV350-29Bxx parts must be derated as per temperature derating curves;

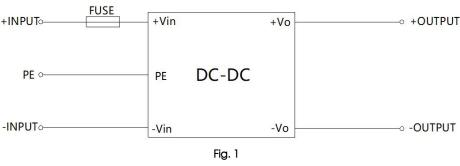
- ② This product is suitable for applications using natural air cooling; For applications in closed environment please consult Mornsun FAE;
- ③ In transient working mode at 60°C: working cycle twice a day, each interval \ge 2H;
- ④ In transient working mode, input voltage derating must be performed on the basis of transient derating.





Design Reference

1. Typical application circuit



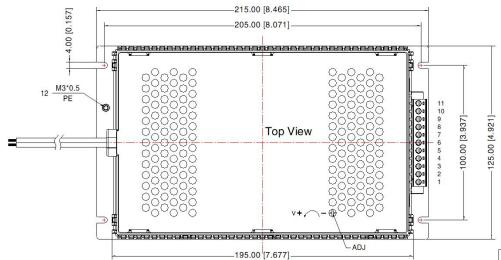
Model	Recommended value
FUSE	6A/1500VDC, required

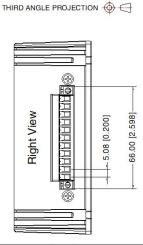
2. IMPORTANT SAFETY INSTRUCTIONS

Additional protective devices, such as lightning protector need to be added if there is an transient pulse voltage greater than 6KV at the input of PV products in system applications.

3. For more information Please find the application notes on www.mornsun-power.com.

Dimensions and Recommended Layout (PV350-29Bxx-TR)





	Pin-Out	00	4
Pin	Mark	Pin	Mark
Red Wire(14AWG)	+Vin	6	-Vo
Black Wire(14AWG)	–Vin	7	-Vo
1	NC	8	+Vo
2	NC	9	+Vo
3	NC	10	+Vo
4	-Vo	11	+Vo
5	-Vo	12	PE

 $-200.00 \pm 10 [7.874 \pm 0.394]$ 50.00 [1.969] 3.50 [0.138] $-8.00 \pm 2[0.315 \pm 0.079]$ Front View

Note:

Unit: mm[inch]

ADJ: Output adjustable resistor
Wire range: 16-12 AWG(At least 3 pins)
14-12 AWG(At least 2 pins)

Connector tightening torque: $0.5 \pm 0.05 \text{ N} \cdot \text{m}$ General tolerances: $\pm 1.00 [\pm 0.039]$

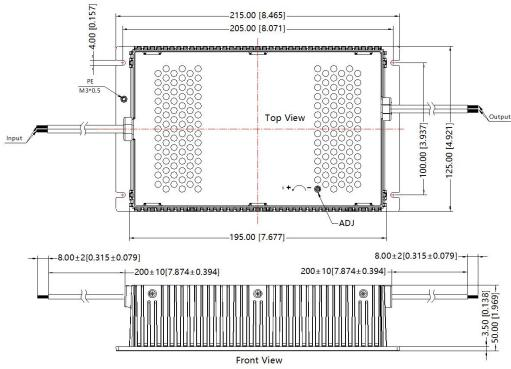
Tightening torque: Max 0.4 N · m

The product must be installed in prevent fire and electric shock of enclosure for terminal use It may appear that the input wire sleeves are all

black when shipped

Dimensions and Recommended Layout (PV350-29Bxx-TRW)





	Pin-Out	
	Pin	Function
Input	Red Wire(14AWG)	+Vin
	Black Wire(14AWG)	-Vin
Output	Red Wire(14AWG)	+Vo
	Black Wire(14AWG)	-Vo
	M3 Shell hole	PE

Note: Unit: mm[inch]

Tightening torque: Max 0.4 N · m

ADJ: Output adjustable resistor General tolerances: ± 1.00[± 0.039]

The product must be installed in prevent fire and electric shock of enclosure for terminal use It may appear that the input wire sleeves are all black when shipped



- 1. CAUTION: "To reduce the risk of fire, connect only to a circuit provided with 4 amperes maximum branch-circuit over-current protection in accordance with the National Electrical Code, ANSI/NFPA70."
- 2. WARNING: REPLACE ONLY WITH THE SAME RATINGS AND TYPE OF FUSE.
- 3. DANGER HIGH VOLTAGE.

AVERTISSEMENT:

- 1. Avertissement: Pour réduire le risque d'incendie, veuillez connecter uniquement à des circuits de dérivation avec protection contre les surintensités conformes au code électrique national ANSI/ NFPA 70.
- 2. AVERTISSEMENT: N'UTILISER QUE DES FUSIBLES DE MÊMECALIBRE ET DE MÊME TYPE QUE LE FUSIBLE DORIGINE.
- 3. DANGER: HAUTE TENSION.

Note:

- For additional information on Product Packaging please refer to www.mornsun-power.com. Packaging bag number: 58220053;
- Unless otherwise specified, parameters in this datasheet were measured under the conditions of Ta=25°C, humidity<75% with nominal input voltage and rated output load;
- All index testing methods in this datasheet are based on our company corporate standards;
- We can provide product customization service, please contact our technicians directly for specific information;
- 5. Products are related to laws and regulations: see "Features" and "EMC";
- Our products shall be classified according to ISO14001 and related environmental laws and regulations, and shall be handled by qualified units;
- If the final product application is connected to a photovoltaic array, the array needs to be grounded and The voltage between the positive and negative poles of the product shall not be greater than 1500VDC.

Mornsun Guangzhou Science & Technology Co., Ltd.

Address: No. 5, Kehui St. 1, Kehui Development Center, Science Ave., Guangzhou Science City, Huangpu District, Guangzhou, P. R. China Tel: 86-20-38601850 Fax: 86-20-38601272 E-mail: info@mornsun.cn www.mornsun-power.com

MORNSUN®

MORNSUN Guangzhou Science & Technology Co., Ltd.