MORNSUN®

5W, DIY AC/DC converter



FEATURES

- Ultra-wide 85 305VAC and 70 430VDC input voltage range
- Accepts AC or DC input (dual-use of same terminal)
- Operating ambient temperature range: -40°C to +85°C
- High I/O isolation test voltage up to 4000VAC
- Multi application, compact size, flexible layout
- No-load power consumption 0.1W
- Output short circuit, over-current protection
- Plastic case meets UL94V-0 flammability
- Pollution degree 3 (meet IEC62368-1)

LS05-23BxxDR3 series is one of Mornsun's miniaturized potting highly efficient green power AC-DC Converters. They feature wide input range accepting either AC or DC voltage, high reliability, low power consumption, reinforced isolation and strong applicability. All models are particularly suitable for industrial control, electric power, instrumentation and smart home applications which have high requirement for dimension and don't have high requirement on EMC. For extremely harsh EMC environment, we recommend using the application circuit show in Design Reference of this datasheet.

Certification	Part No.	Output Power	Nominal Output Voltage and Current (Vo/Io)	Efficiency at 230VAC (%) Typ.	Capacitive Load (uF) Max.
	LS05-23B03DR3	3.3W	3.3V/1000mA	68	2200
	LS05-23B05DR3		5V/1000mA	71	1500
ENI	LS05-23B09DR3		9V/560mA	74	680
EN	LS05-23B12DR3	5W	12V/420mA	75	470
	LS05-23B15DR3	-	15V/340mA	77	330
	LS05-23B24DR3		24V/210mA	77	100

Input Specifications

Input Specifications					
Item	Operating Conditions	Min.	Тур.	Max.	Unit
Input Voltage Range	AC input	85		305	VAC
	DC input	70		430	VDC
Input Frequency		47		63	Hz
Input Current	115VAC	-		0.2	A
	230VAC			0.1	
	115VAC		20		
Inrush Current	230VAC	-	40		
Recommended External Input Fuse		1A, slow-blow, required (The actual use needs to be selected according to the application environment)			
Hot Plug		Unavailable			

Output Specifications					
Item	Operating Conditions	Min.	Тур.	Max.	Unit
Output Voltage Accuracy	10% - 100% load		±5		
Line Regulation	Rated load		±1.5		%
Load Regulation	10% - 100% load		±3		
Ripple & Noise*	20MHz bandwidth (peak-to-peak value), 10% - 100% load		80	150	mV
Temperature Coefficient			±0.15		%/℃
Stand-by Power Consumption	230VAC		0.10	0.15	W

MORNSUN®

MORNSUN Guangzhou Science & Technology Co., Ltd.

AC/DC Converter

LS05-23BxxDR3 Series



Short Circuit Protection		Hico	Hiccup, continuous, self-recovery		
Over-current Protection			≥110%lo, self-recovery		
Minimum Load		10			%
	115VAC input		8		
Hold-up Time	230VAC input		40		ms

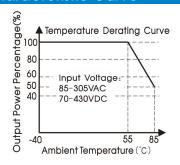
General Specif	ications						
Item		Operating Conditions	Min.	Тур.	Max.	Unit	
Isolation	Input-output	Electric Strength Test for 1min., leakage current<5mA	4000			VAC	
Insulation Resistance	Input-output	At 500VDC	100			M Ω	
Operating Temperatur	е		-40		+85	°C	
Storage Temperature			-40		+105		
Storage Humidity					95	%RH	
Coldoring Tomporatura		Wave-soldering		260 ± 5°C; time: 5 - 10s			
Soldering Temperature	•	Manual-welding		360 ± 10°C; time: 3 - 5s			
		+55°C to +85°C	1.67			%/ °C	
Power Derating		85VAC - 100VAC	1.33			0/ 0 /0 0	
		277VAC - 305VAC	0.72			%/VAC	
Safety Standard			EN62368-1(F	EN62368-1(Report) safety approved;			
			Design refe	Design refer to IEC/UL62368-1, IEC/EN60335-1,			
			IEC/EN6155	8-1			
Safety Class			CLASS II				
MTBF			MIL-HDBK-2	17F@25℃ >	1,000,000 h		

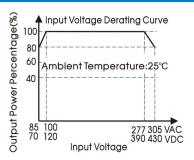
Mechanical Specifications		
Case Material Black plastic, flame-retardant and heat-resistant (UL94V-0)		
Dimension	27.60 x 18.50 x 7.80 mm	
Weight	7.5g (Typ.)	
Cooling method	Free air convection	

Electron	nagnetic Compa	tibility (EMC)		
C	CE	CISPR32/EN55032	CLASS A (Application circuit 1, 4)	
Emissions	CE	CISPR32/EN55032	CLASS B (Application circuit 2, 3, 5)	
ETTISSIOTIS	RE	CISPR32/EN55032	CLASS A (Application circuit 1, 4)	
	KE	CISPR32/EN55032	CLASS B (Application circuit 2, 3, 5)	
	ESD	IEC/EN61000-4-2	Contact ±6KV /Air ±8KV	perf. Criteria B
	RS	IEC/EN61000-4-3	10V/m	perf. Criteria A
	EFT	IEC/EN61000-4-4	±2KV (Application circuit 1, 2)	perf. Criteria B
		IEC/EN61000-4-4	±4KV (Application circuit 3, 4, 5)	perf. Criteria B
	0	IEC/EN61000-4-5	line to line ±1KV (Application circuit 1, 2)	perf. Criteria B
Immunity	Surge	IEC/EN61000-4-5	line to line ±2KV (Application circuit 3, 4)	perf. Criteria B
,		IEC/EN61000-4-5	line to line ±2KV/line to PE ±4KV	perf. Criteria B
			(Application circuit 5)	pen. Ciliena b
	CS	IEC/EN61000-4-6	10Vr.m.s	perf. Criteria A
	Voltage dip, short interruption and voltage variation	IEC/EN61000-4-11	0%, 70%	perf. Criteria A

MORNSUN®

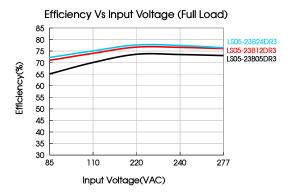
Product Characteristic Curve

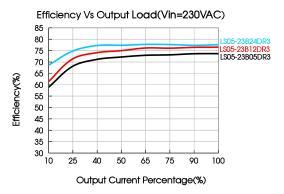




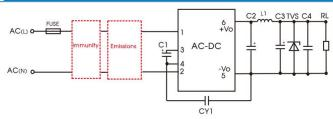
Note: ① With an AC input between 85-100VAC/277-305VAC and a DC input between 70-120VDC/390-430VDC, the output power must be derated as per temperature derating curves;

② This product is suitable for applications using natural air cooling; for applications in closed environment please consult Mornsun FAE.





Additional Circuits Design Reference



LS series additional circuits design reference

	LS05 series	additional components	selection guide	(No EMC dev	/ices)			
Part No.	C1(required)	C2 (required)	L1 (required)	C3 (required)	C4	CY1 (required)	TVS	
LS05-23B03DR3	10uF/450V	820uF/6.3V (solid-state capacitor)	2.2uH/36m Ω	220uF/16V		·	SMBJ7.0A	
LS05-23B05DR3	(-25°C to +85°C,	470uF/16V	/3.3A	·	0.1uF/ 1.0nF/ 50V 400VAC			
LS05-23B09DR3	85-305VAC input;	(solid-state capacitor)				1.0	SMBJ12A	
LS05-23B12DR3	-40° to +85°, 165-305VAC input) 22uF/450V	270uF/16V (solid-state capacitor)	47 1140	47 5 (05) (CN AD IOO A
LS05-23B15DR3	(-40° to +85°C, 85-305VAC input)	220uF/25V (solid-state capacitor)	4.7uH/60m Ω /2.2A	47uF/35V			SMBJ20A	
LS05-23B24DR3	, ,	220uF/35V					SMBJ30A	

Note:

3. A suppressor diode (TVS) is recommended to protect the application in case of converter failure and specification should be 1.2 times of the output voltage.

^{1.} C1 is used as filter capacitor with AC input (must be connected externally) and as EMC filter capacitor with DC input (must be connected), and it is recommended to use the capacitor with ripple current >200mA@100KHz.

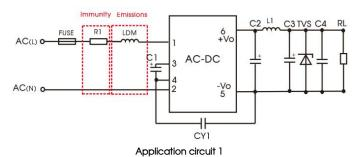
^{2.} We recommend using an electrolytic capacitor with high frequency and low ESR (ESR of C3 at low temperature of -40 $^{\circ}$ C \leq 1.1 Ω) rating for C3 (refer to manufacture's datasheet), electrolytic capacitor can be used for C2 when applied in normal and high temperature environments. Combined with C2, L1, they form a pi-type filter circuit. Choose a capacitor voltage rating with at least 20% margin, in other words not exceeding 80%. C4 is a ceramic capacitor, used for filtering high frequency noise.

Environmental Application EMC Solution

	LS series	environmental application E	MC solution se	election table		
Recommended circuit	Application environmental	Typical industry	Input voltage range	Environment temperature	Emissions	Immunity
1	Basic application	None		-40°C to +85°C	Class A	Level 3
	Indoor civil environment	Smart home/Home appliances (2Y)	igent	05°0 1 55°0		110
2	Indoor general environment	Intelligent building/Intelligent agriculture		-25°C to +55°C	Class B	Level 3
3	Indoor industrial environment	Manufacturing workshop		-25°C to +55°C	Class B	Level 4
4	Outdoor general environment	ITS/Video monitoring/Charging point/Communication/Security and protection		-40°C to +85°C	Class A	Level 4
5	Outdoor industrial environment	Electricity/Grid		-40°C to +85°C	Class B	Level 4

Electromagnetic Compatibility Solution--Recommended Circuit

1. Application circuit 1—Basic application

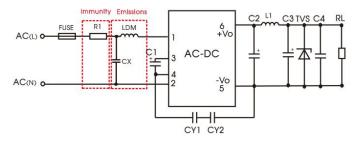


Application environmental Ambient temperature range Immunity level Emissions class

Basic application -40°C to +85°C Level 3 Class A

FUSE	1A/300V, slow-blow, required		
RI	24Ω /3W (wire-wound resistor, required)		
LDM 4.7mH/Max: 15 \(\Omega \)/Min: 0.2A			
Note: R1 is the input plug-in resistor, this resistor needs to be a wire-wound resistor (required), please do not select SMD resistors or carbon film resistor.			

2. Application circuit 2—Universal system recommended circuits for indoor civil /general environment



Application circuit 2

Application environmental	Ambient temperature range	Immunity level	Emissions class
Indoor civil /general	-25°C to +55°C	Level 3	Class B



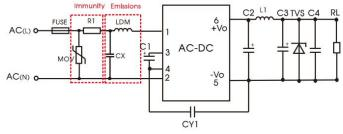
Component	Recommended value
R1	24 \(\text{/3W (wire-wound resistor, required)}
LDM	4.7mH/Max: 15 Ω /Min: 0.2A
CX	0.1uF/310VAC
FUSE	1A/300V, slow-blow, required

Note 1: In the home application environment, the two Y capacitors of the primary and secondary need to be externally connected (CY1/CY2, value at 2.2nF/250VAC), which can meet the EN60335 certification.

Note 2: According to the certification requirements, the X capacitor needs to be connected in parallel with the bleeder resistance, the recommended resistance value is less than $3.8 \mathrm{M}\,\Omega$, and the actual need to be selected according to the certification standard.

Note 3: R1 is the input plug-in resistor, this resistor needs to be a wire-wound resistor (required), please do not select SMD resistors or carbon film resistor.

3. Application circuit 3—Universal system recommended circuits for indoor industrial environment



Application circuit 3

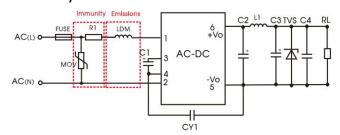
Application environmental	Ambient temperature range	Immunity level	Emissions class
Indoor industrial	-25 ℃ to +55 ℃	Level 4	Class B

Component	Recommended value
MOV	\$14K350
CX	0.1uF/310VAC
LDM	4.7mH/Max: 15 Ω /Min: 0.2A
R1	33 Ω /3W (wire-wound resistor, required)
FUSE	2A/300V, slow-blow, required

Note 1: According to the certification requirements, the X capacitor needs to be connected in parallel with the bleeder resistance, the recommended resistance value is less than $3.8M\Omega$, and the actual need to be selected according to the certification standard.

Note 2: R1 is the input plug-in resistor, this resistor needs to be a wire-wound resistor (required), please do not select SMD resistors or carbon film resistor.

4. Application circuit 4—Universal system recommended circuits for outdoor general environment



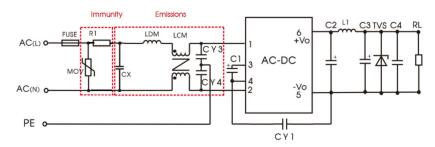
Application circuit 4

Application environmental	Ambient temperature range	Immunity level	Emissions class
Outdoor general environment	-40°C to +85°C	Level 4	Class A

Component	Recommended value
MOV	\$14K350
LDM	4.7mH/Max: 15 \(\Omega \)/Min: 0.2A
R1	33 Ω /3W (wire-wound resistor, required)
FUSE 2A/300V, slow-blow, required	
Note: P1 is the input plug in resistor, this resistor people to be a wire-wound resistor (required), plaged do not solved SMD resistors or earbon film resistor.	

Note: R1 is the input plug-in resistor, this resistor needs to be a wire-wound resistor (required), please do not select SMD resistors or carbon film resistor.

5. Application circuit 5—Universal system recommended circuits for outdoor industrial environment



Application circuit 5

Application environmental	Ambient temperature range	Immunity level	Emissions class
Outdoor industrial environment	-40 ℃ to +85 ℃	Level 4	Class B

Component	Recommended value
C1	22uF/450V
MOV	S14K350
CX	0.1uF/310VAC
LDM	330uH/960m Max/0.31A
LCM	3.1mH
R1	47 \(\Omega /5\) (wire-wound resistor, required)
CY3/CY4	1nF/400VAC
FUSE	2A/300V, slow-blow, required

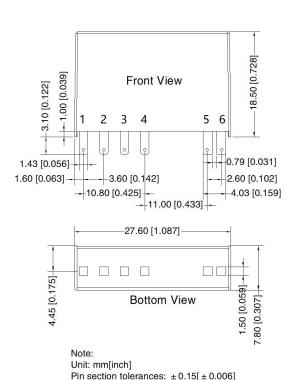
Note 1: According to the certification requirements, the X capacitor needs to be connected in parallel with the bleeder resistance, the recommended resistance value is less than $3.8M\Omega$, and the actual need to be selected according to the certification standard.

Note 2: R1 is the input plug-in resistor, this resistor needs to be a wire-wound resistor (required), please do not select SMD resistors or carbon film resistor.

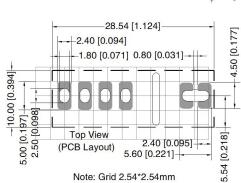
6. For additional information please refer to application notes on www.mornsun-power.com.

Dimensions and Recommended Layout

LS05-23BxxDR3 series dimensions



General tolerances: $\pm 0.50[\pm 0.020]$



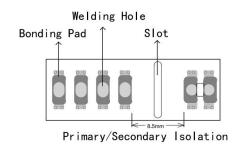
THIRD ANGLE PROJECTION

Pin-Out	
Pin	Mark
1	AC(L)
2	AC(N)
3	+V(cap)
4	-V(cap)
5	-Vo
6	+Vo

MORNSUN®

MORNSUN Guangzhou Science & Technology Co., Ltd.

LS05-23BxxDR3 series recommended pad



Note: There is a slot(non-metallic hole) between pin 4/5. For details, please refer to the recommended dimensions or pad.

Note:

- 1. For additional information on Product Packaging please refer to www.mornsun-power.com. Packaging bag number: 58220074;
- 2. External electrolytic capacitors are required to modules, more details refer to typical applications;
- 3. This series is a potting product, at least 6.4mm creepage distance between the primary and secondary external components of the module is needed to meet the safety requirement, refer to the recommended welding hole design in the external dimension drawing;
- 4. Unless otherwise specified, parameters in this datasheet were measured under the conditions of Ta=25°C, humidity<75%, nominal input voltage (115V and 230V) and rated output load;
- 5. All index testing methods in this datasheet are based on our company corporate standards;
- 6. We can provide product customization service, please contact our technicians directly for specific information;
- 7. Products are related to laws and regulations: see "Features" and "EMC";
- 8. Our products shall be classified according to ISO14001 and related environmental laws and regulations, and shall be handled by qualified units.

Mornsun Guangzhou Science & Technology Co., Ltd.

Address: No. 5, Kehui St. 1, Kehui Development Center, Science Ave., Guangzhou Science City, Huangpu District, Guangzhou, P. R. China Tel: 86-20-38601850 Fax: 86-20-38601272 E-mail: info@mornsun.cn www.mornsun-power.com

MORNSUN®

MORNSUN Guangzhou Science & Technology Co., Ltd.