15W, specific power supply for power grid







#### **FEATURES**

- Specific power supply designing for smart grid
- Ultra-thin, product height less than 22mm
- Ultra-wide 85 305VAC and 88 430VDC input voltage range
- Ultra-wide operating ambient temperature range: -40°C to +85°C
- High reliability, low output ripple & noise
- EMI performance meets CISPR32/EN55032 CLASS B
- Immunity meets electricity standard Level 4
- Meets impulse voltage requirements of 1.2/50us 5KV
- 5 years warranty
- Safety according to UL/IEC62368

LO15-23BxxE series is a special power supply design for the smart grid industry that meets the power industry standards. It features AC input and at the same time accepts DC input voltage, with ultra-wide input voltage range, wide operating temperature range, high EMS level, high reliability, and high isolation. EMC and safety specifications meet IEC/EN61000-4, CISPR32/EN55032, UL/EN/IEC62368 standards. It is suitable for smart grid occasions with poor power quality and high reliability requirements, such as smart power transmission and substations. It also can be used in microcomputer protection equipment, bus voltage protection equipment or equipment with high reliability requirements that require 110VDC input voltage.

Selection (	Selection Guide							
Certification	Part No.	Output Power	Nominal Output Voltage and Current	Output Voltage Adjustable Range ADJ (V)	Efficiency at 230VAC (%) Typ.	Capacitive Load (µF) Max.		
	LO15-23B03E	9.9W	3.3V/3000mA	2.97-3.63	71	12000		
	LO15-23B05E	15W	5V/3000mA	4.5-5.5	78	12000		
EN	LO15-23B12E	15.6W	12V/1300mA	10.8-13.2	83	5000		
	LO15-23B15E	15W	15V/1000mA	13.5-16.5	84	4000		
	LO15-23B24E	16.8W	24V/700mA	21.6-26.4	85	1000		

Input Specifications	3					
Item	Operating Conditions	Min.	Тур.	Max.	Unit	
Input Voltage Range	AC input	85		305	VAC	
	DC input	88		430	VDC	
Input Frequency		47		440	Hz	
Input Current	115VAC		-	370	A	
	230VAC		-	220	mA	
	115VAC		15			
Inrush Current	230VAC	-	30		Α	
Leakage Current	277VAC		0.5mA RMS max.			
Hot Plug			Unavailable			

Output Specifications							
Item	Operating Condition	Operating Conditions		Тур.	Max.	Unit	
	0% - 100% load	3.3V, 5V output		±2			
Output Voltage Accuracy	0% - 100% load	Other output		±1			
Line Regulation Re	D. L. III.	3.3V, 5V output		±0.8		%	
	Rated load	Other output		±0.4			
Load Regulation	0% - 100% load	0% - 100% load			-		
Ripple & Noise*	100MHz bandwidth (peak-to-peak value)			70	120	mV	
Stand-by Power Consumption					0.5	W	

**MORNSUN®** 

MORNSUN Guangzhou Science & Technology Co., Ltd.

# AC/DC Converter

### LO15-23BxxE Series



Temperature Coefficient			±0.02		%/°C	
Short Circuit Protection		Hicc	cup, continuous, self-recovery			
	3.3VDC output	≤5.25V				
	5VDC output	≤7V				
Over-voltage Protection	12VDC output	≤16V Output voltage cla		tage clam	amp or hiccup	
	15VDC output	≤20.3V				
	24VDC output	≤32.4V				
Over-current Protection			≥120%lo, self-recovery			
Minimum Load		0	%		%	
Start-up Delay Time			500	1000	ms	
	115VAC input, lo=100%		20			
Hold-up Time	230VAC input, lo=100%		130	130 ma		

Note: \*The "Tip and barrel method" is used for ripple and noise test, with a 0.1uf ceramic capacitor & 100uf parallel capacitor, please refer to AC-DC Converter Application Notes for specific information.

Item		Operating Conditions	Min.	Тур.	Max.	Unit	
	Input - output	Electric Strength Test for 1min., leakage current < 10mA	4000				
Isolation	Input - PE	Electric Strength Test for 1min., leakage current <5mA	2000			VAC	
	Output - PE	Electric Strength Test for 1min., leakage current <20mA	500				
	Input - output						
Insulation Resistance	Input - PE	500VDC	100		-	MΩ	
	Output - PE						
Impulse Withstand Input - output Voltage Input - PE		5KV, 1.2/50 us Impulse voltage					
		30. V. 1.2/00 do 1111paise VOI10ge					
Operating Temperature			-40		+85	- °C	
Storage Temperature			-40		+85		
Storage Humidity					90	%RH	
Altitude					5000	m	
		<b>-40</b> °C to <b>-25</b> °C	2				
	Natural air cooling	+50°C to +70°C	2.5				
	Natural all cooling	+70°C to +85°C	1.2			%/℃	
D	Forced cooling	+60°C to +70°C	3				
Power Derating	wind speed≥ 0.7m/s	+70°C to +85°C	2				
		85VAC - 100VAC	1.33			0/ 0 /4 0	
		277VAC - 305VAC	0.72		-	%/VAC	
		2000m-5000m	5			%/Km	
Safety Standard			EN62368-1, BS Design refer to				
Safety Class			CLASSII	CLASSII			
MTBF		MIL-HDBK-217F@25℃	>300,000 h				

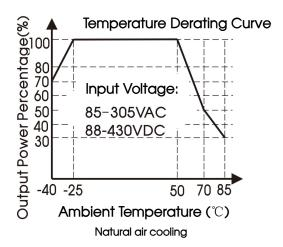
Mechanical :	Mechanical Specifications				
Dimension	87.50 x 50.00 x 22.00 mm				
\M/aight	3.3V/5V/12V	53g (Typ.)			
Weight	15V/24V	15V/24V 58g (Typ.)			
Cooling Method	Free air convection				

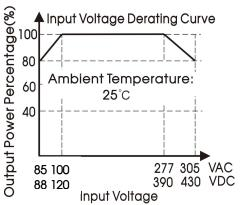
 $MORNSUN^{\text{®}}$ 

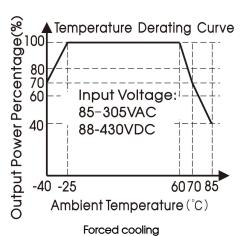
MORNSUN Guangzhou Science & Technology Co., Ltd.

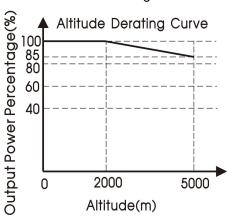
Electromag	Electromagnetic Compatibility (EMC)					
Employlogo	CE	CISPR32/EN55032	CLASS B			
Emissions	RE	CISPR32/EN55032	CLASS B			
	ESD	IEC/EN61000-4-2	Contact ±8KV/ Air ±15KV	Perf. Criteria B		
	RS	IEC/EN61000-4-3	10V/m	Perf. Criteria A		
	EFT	IEC/EN61000-4-4	±4KV	Perf. Criteria B		
Immunity	Surge	IEC/EN61000-4-5	Line to line ±2KV/ line to ground ±4KV	Perf. Criteria B		
	cs	IEC/EN61000-4-6	10Vr.m.s	Perf. Criteria A		
	Voltage dips, short interruption and voltage variations	IEC/EN61000-4-11	100% dip 1 periods, 30% dip 25 periods, 100% interruptions 250 periods	Perf. Criteria B		

#### **Product Characteristic Curve**



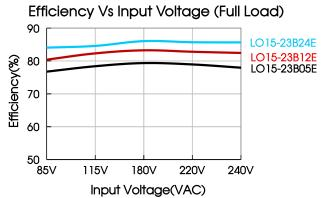


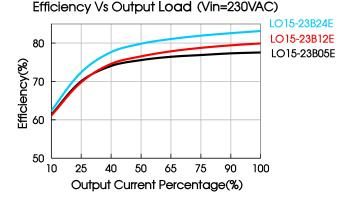




Note: ① With an AC input between 85-100VAC/277-305VAC and a DC input between 88-120VDC/390-430VDC, the output power must be derated as per temperature derating curves;

② This product is suitable for applications using natural air cooling; for applications in closed environment please consult factory or one of our FAE.





**MORNSUN®** 

MORNSUN Guangzhou Science & Technology Co., Ltd.

#### Design Reference

#### 1. Typical application

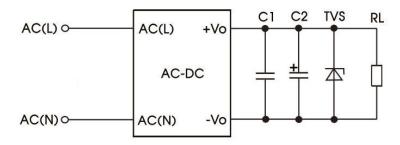


Fig. 1: Typical circuit diagram

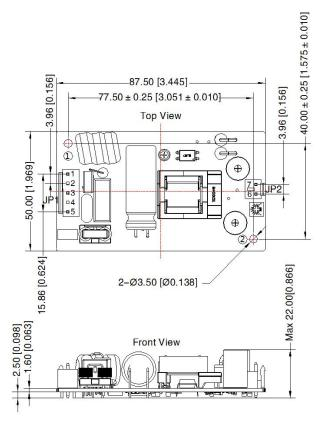
Part no.	C1	C2	TVS
LO15-23B03E			SMBJ7.0A
LO15-23B05E			SMBJ7.0A
LO15-23B12E	0.1µF/50V	100µF/50V	SMBJ20A
LO15-23B15E			SMBJ20A
LO15-23B24E			SMBJ30A

#### Output Filter Components:

We recommend using an electrolytic capacitor with high frequency, and low ESR rating for C2 (refer to manufacture's datasheet). Choose a capacitor voltage rating with at least 20% margin, in other words not exceeding 80%. C1 is a ceramic capacitor used for filtering high-frequency noise and TVS is a recommended suppressor diode to protect the application in case of a converter failure.

2. For additional information please refer to application notes on <a href="www.mornsun-power.com">www.mornsun-power.com</a>.

#### Dimensions and Recommended Layout

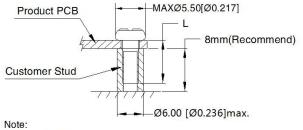






	Pin–Out					
Connectors	Pin	Mark	Client Connectors			
	1	PE				
	2	No Pin	Housings ICT VHD			
JP1	3	AC(N)	Housing: JST VHR Contact: JSTSVH-21T-P1.1			
	4	No Pin	or equivalent			
	5	AC(L)				
JP2	6	+Vo	Housing: JST VHR			
01 2	7	-Vo	Contact: JSTSVH-21T-P1.1 or equivalent			

Position	Screw Spec.	L(Recommend)	Torque(max)
1 - 2	M3	6mm	0.4N · m



Unit: mm[inch]

General tolerances:  $\pm 0.50[\pm 0.020]$ 

The layout of the device is for reference only, please refer to the actual product

#### Note:

- 1. For additional information on Product Packaging please refer to <a href="www.mornsun-power.com">www.mornsun-power.com</a>. Packaging bag number: 58220149;
- 2. Unless otherwise specified, parameters in this datasheet were measured under the conditions of Ta=25°C, humidity<75% with nominal input voltage and rated output load;
- 3. All index testing methods in this datasheet are based on our company corporate standards;
- 4. We can provide product customization service, please contact our technicians directly for specific information;
- 5. Products are related to laws and regulations: see "Features" and "EMC";
- 6. Our products shall be classified according to ISO14001 and related environmental laws and regulations, and shall be handled by qualified units.

## Mornsun Guangzhou Science & Technology Co., Ltd.

Address: No. 5, Kehui St. 1, Kehui Development Center, Science Ave., Guangzhou Science City, Huangpu District, Guangzhou, P. R. China Tel: 86-20-38601850 Fax: 86-20-38601272 E-mail: info@mornsun.cn www.mornsun-power.com