



















#### **FEATURES**

- Universal 80 305VAC or 100 430VDC Input voltage
- Accepts AC or DC input (dual-use of same terminal)
- Operating ambient temperature range: -40 $^\circ$ C to +85 $^\circ$ C
- Low standby power consumption, high efficiency
- High I/O isolation test voltage up to 4000VAC
- Low ripple & noise
- Output short circuit, over-current, over-voltage protection
- OVC III (meet EN62477)
- Operating altitude up to 5000m

LM50-23BxxR2 series is the ultra-small Mornsun second-generation new industrial standard enclosed power supply, which has innovated the industrial power supply standard from the aspect of dimension, performance, technology and structure. It features universal AC input and at the same time accepts DC input voltage, cost-effective, low no load power consumption, high efficiency, high reliability and double or reinforced insulation. These converters offer excellent EMC performance and meet IEC/EN61000-4, CISPR32/EN55032, UL/IEC/EN/BS EN62368, EN60335, EN61558, EN62477, GB4943 standards and they are widely used in areas of industrial, street light control, electricity, security, telecommunications, smart home etc. For extremely harsh EMC environment, we recommend using the application circuit show in Design Reference of this datasheet.

Selection	Guide					
Certification	Part No.*	Output Power (W)	Nominal Output Voltage and Current (Vo/lo)	Output Voltage Adjustable Range (V)	Efficiency at 230VAC (%) Typ.	Capacitive Load (uF) Max.
	LM50-23B05R2	50	5V/10A	4.75-5.75	86	8500
	LM50-23B12R2	50.4	12V/4.2A	11.4-13.8	88	2000
UL/IEC/CCC/	LM50-23B15R2	51	15V/3.4A	14.25-17.25	88	1500
EN/BIS	LM50-23B24R2	52.8	24V/2.2A	22.8-27.6	89.5	1000
	LM50-23B36R2	52.2	36V/1.45A	34.2-41.4	90	470
	LM50-23B48R2	52.8	48V/1.1A	43.2-52.8	90.5	220
UL/IEC/ CCC/EN	LM50-23B54R2	50	54V/0.925A	48.6-59.4	90.5	100

Note: \* ① Use suffix "C" for terminal with protective cover, suffix "Q" for bottom conformal coating and "QQ" for both sides conformal coating;

<sup>2)</sup> The product picture is for reference only. For details, please refer to the actual product.

Input Specifications	<b>S</b>					
Item	Operating Condition	ns	Min.	Тур.	Max.	Unit
Innut Valtage Dan ee	AC input	AC input		_	305	VAC
Input Voltage Range	DC input	DC input			430	VDC
Input Voltage Frequency			47		63	Hz
	115VAC	115VAC		-	1.2	A
Input Current	230VAC	230VAC		-	0.8	
Inrush Current	115VAC	Cold start		30		
IIIIusi i Cuilei II	230VAC	Cold start		60		
Leakage Current	277VAC			<0.75mA		
Hot Plug				Unav	ailable	

Output Specification	าร					
Item	Operating Conditions	Operating Conditions			Max.	Unit
Output Voltage Accuracy	Full load range	5V		±2		
	Full load range 12V/15V/24V/36V/48V/54V		±1		%	
Line Regulation	Rated load		-	±0.5		

**MORNSUN®** 



Lord Domination	0% - 100% load	5V		±1	<u> </u>	%	
Load Regulation	0% - 100% lodd	12V/15V/24V/36V/48V/54V		±0.5		76	
	230VAC, Rated load; 20MHz bandwidth	5V		65	150	mV	
Discuss O Maines		12V/15V		65	150		
Ripple & Noise*	(peak-to-peak value)	24V		80	150		
		36V/48V/54V	-	120	240		
Temperature Coefficient			-	±0.03	-	%/℃	
Minimum Load			0	-		%	
Stand-by Power Consumption			_	-	0.5	W	
II al al Tha a	115VAC			6			
Hold-up Time	230VAC			30		ms	
Short Circuit Protection	Recovery time <3s after the short circuit disappear.			Hiccup, continuous, self-recovery			
Over-current Protection	230VAC, Rated load			120% - 200% Io, hiccup, self-recov			
	5V		≤7.3VDC				
	12V 15V			≤16.2VDC ≤21.75VDC			
						Hiccup or clamp, self-recover	
Over-voltage Protection	24V			≤33.6VDC			
	36V			≤48.6VDC ≤60.0VDC			
	48V						
	54V	V		≤70.0VDC		1	

Note: \*The "Tip and barrel method" is used for ripple and noise test, output parallel 47uF electrolytic capacitor and 0.1uF ceramic capacitor, please refer to Enclosed Switching Power Supply Application Notes for specific information.

Item		Operating Conditions			Min.	Тур.	Max.	Unit
	Input - 🖶		Electric strength test for 1min., leakage current <5mA				-	
Isolation	Input - output	Electric streng					-	VAC
	Output -		1250	_	_			
Insulation	Input - 🖶					_	_	
	Input - output	At 500VDC	At 500VDC				_	ΜΩ
Resistance	Output -			100				
Operating Ter	mperature				-40		+85	°C
Storage Temp	erature				-40		+85	
Operating Hu	midity	Non-condensing			20		90	%RH
Storage Humi	dity						95	
Switching Free	quency					90		kHz
			-40°C to -30°C		5			
		F) (	+40°C to +70°C	85VAC - 165VAC	1.33			
		5V	+50°C to +70°C	165VAC - 305VAC	2			
			+70°C to +85°C	+70℃ to +85℃				<b>%/</b> ℃
Power Deratir	ng		-40°C to -30°C	-40°C to -30°C +50°C to +70°C				
		Others	+50°C to +70°C					
			+70℃ to +85℃		2			
		85VAC - 100VAC		1.25				
		277VAC - 305VAC			0.71			%/VAC
Safety Standard		5V/12V/15V/2	5V/24V/36V/48V		UL/IEC62368-1, GB4943.1, IS13252 (Part safety approved & BS EN/EN60335-1, BS EN/EN61558-1, BS EN/EN62368-1 (report); Design refer to EN62477-1			335-1 <i>,</i> 68-1

**MORNSUN®** 



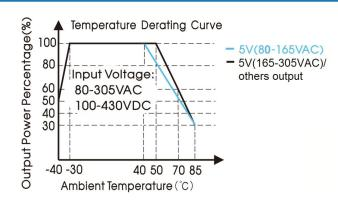
Safety Standard	54V	UL/IEC62368-1, GB4943.1 safety approved & BS EN/EN60335-1, BS EN/EN61558-1, BS EN/EN62368-1 (report); Design refer to EN62477-1
Safety Class		CLASSI
MTBF	MIL-HDBK-217F@25℃	>300,000 h

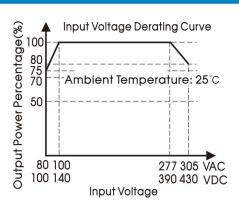
Mechanical Specifications				
Case Material	Metal (AL5052, SGCC)			
Dimensions	99.00 x 65.00 x 30.00 mm			
Weight	150g (Typ.)			
Cooling Method	Free air convection			

Electromagnetic Co	mpatibility (EMC)			
Emissions	CE	CISPR32/EN55032 CLASS B		
ETTISSIOTIS	RE	CISPR32/EN55032 CLASS B		
	ESD	IEC/EN 61000-4-2 Contact ±6KV/Air ±8KV	perf. Criteria A	
	RS	IEC/EN 61000-4-3 10V/m	perf. Criteria A	
	EFT	IEC/EN 61000-4-4 ±4KV	perf. Criteria A	
Immunity	Surge	IEC/EN 61000-4-5 line to line ±2KV/line to PE ±4KV	perf. Criteria A	
	CS	IEC/EN61000-4-6 10 Vr.m.s	perf. Criteria A	
	Voltage dip, short interruption and voltage variation	IEC/EN61000-4-11 0%, 70%	perf. Criteria B	

Note: If the EMC performance needed to be improved, please add EMC filter FC-L03Wx series (see wiring diagram 1). Details of specific indicators please refer to filter datasheet.

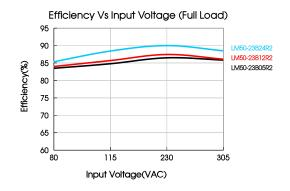
### **Product Characteristic Curve**

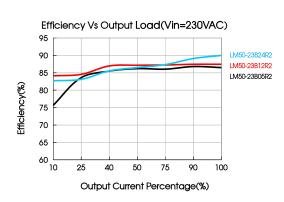




Note: 1. With an AC input voltage between 80 -100VAC /277-305VAC and a DC input between 100 -140VDC/390-430VDC the output power must be derated as per the temperature derating curves;

2. This product is suitable for applications using natural air cooling; for applications in closed environment please consult Mornsun FAE.





**MORNSUN®** 



### FC-L03Wx & LM50-23BxxR2 Wiring Diagram

### Wiring diagram

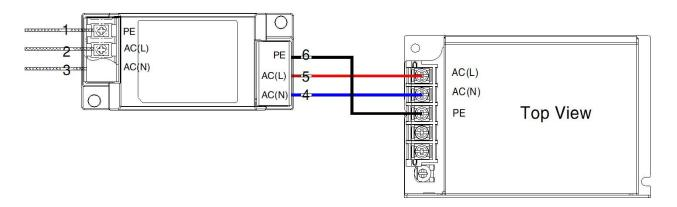
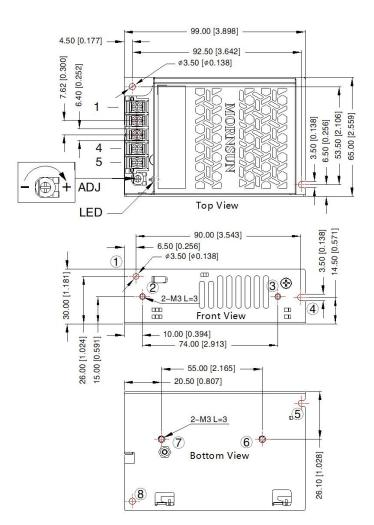


Fig. 1: EMC application circuit with higher requirement

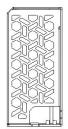
### **Dimensions and Recommended Layout**

#### LM50-23BxxR2 (-Q, -QQ) Series



THIRD ANGLE PROJECTION

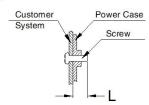




Right View

Pin-Out				
Pin	Function			
1	AC(L)			
2	AC(N)			
3	<b>(</b>			
4	-Vo			
5	+Vo			

1) – (8) any position must be connected to the earth(  $\stackrel{\triangle}{=}$  )



Note:

Unit: mm[inch]

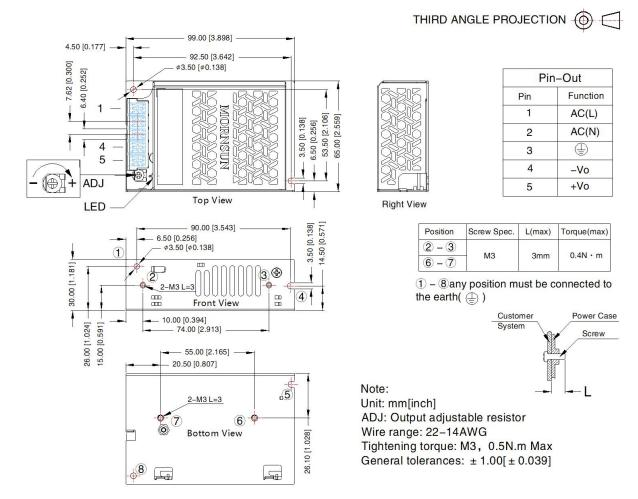
ADJ: Output adjustable resistor

Wire range: 22-14AWG

Tightening torque: M3, 0.5N.m Max General tolerances:  $\pm 1.00[\pm 0.039]$ 



#### LM50-23BxxR2-C (-CQ, -CQQ) Series



#### Note:

- 1. For additional information on Product Packaging please refer to <a href="www.mornsun-power.com">www.mornsun-power.com</a>. Packaging bag number: 58220267;
- Unless otherwise specified, parameters in this datasheet were measured under the conditions of Ta=25°C, humidity<75%RH with nominal input voltage and rated output load;</li>
- 3. The room temperature derating of  $5^{\circ}$ C/1000m is needed for operating altitude greater than 2000m;
- All index testing methods in this datasheet are based on our company corporate standards;
- In order to improve the efficiency at high input voltage, there will be audible noise generated, but it does not affect product performance and reliability;
- 6. We can provide product customization service, please contact our technicians directly for specific information;
- 7. Products are related to laws and regulations: see "Features" and "EMC";
- 8. The out case needs to be connected to the earth ( ) of system when the terminal equipment in operating;
- 9. The output voltage can be adjusted by the ADJ, clockwise to increase;
- 10. Our products shall be classified according to ISO14001 and related environmental laws and regulations, and shall be handled by qualified units;
- 11. The power supply is considered a component which will be installed into a final equipment. All EMC tests should be confirmed with the final equipment. Please consult our FAE for EMC test operation instructions.

## Mornsun Guangzhou Science & Technology Co., Ltd.

Address: No. 5, Kehui St. 1, Kehui Development Center, Science Ave., Guangzhou Science City, Huangpu District, Guangzhou, P. R. China Tel: 86-20-38601850 Fax: 86-20-38601272 E-mail: info@mornsun.cn www.mornsun-power.com

**MORNSUN®**