## MORNSUN®



### **FEATURES**

- Input voltage range: 22 60VDC
- Operating ambient temperature range: -40°C to +80°C
- High efficiency up to 97%
- 1500VAC insulation voltage
- Two input status indicators, relay contact signal output
  - DC OK function
- Operating altitude up to 5000m
- Supporting for N+1 parallel redundancy
- EN62368 safety approved, safety according to IEC/UL62368, EN61558, EN60335

LIR-20 is one of Mornsun Din-rail parallel redundancy module. It features wide input voltage range, wide operating temperature, cost-effective, high efficiency and high reliability. It offers excellent EMC performance and meet IEC/EN61000-4, CISPR32/EN55032, IEC/EN/UL62368, EN61558, EN60335 standards and it is widely used in areas of industrial, electricity, security, telecommunications etc.

Selection Gu	ide			
Certification	Part No.	Voltage Drop Vin-Vo (V/Typ.)	Nominal Output Current (A)	Efficiency (24/48VDC, %/Typ.)
CE	LIR-20	0.65	20	97

Input Specifications						
ltem	Operating Conditions	Min.	Тур.	Max.	Unit	
Input Voltage Range	DC input	22	24/48	60	VDC	
Input Current Range	The sum of the two input currents is not more than 20A, input current rating of 10A per channel.			20	А	
	One input 24V, test another input voltage when triggers the under-voltage alarm (one LED turns off, the relay changes from on to off)		18			
Input Under-voltage Alarm*	One input 48V, test another input voltage when triggers the under-voltage alarm (one LED turns off, the relay changes from on to off)		36			
Input Over-voltage Alarm*	One input 24V, test another input voltage when triggers the over-voltage alarm (one LED turns off, the relay changes from on to off)		32		VDC	
	One input 48V, test another input voltage when triggers the over-voltage alarm (one LED turns off, the relay changes from on to off)	64				
Hot Plug			Unavo	ailable		

Note: \*LED state: Vin1 triggers the under-voltage alarm, Vin1 LED turns off, Vin2 LED turns on; Vin1 triggers the over-voltage alarm, Vin1 LED turns on, Vin2 LED turns off.

Operating Conditions	Min.	Тур.	Max.	Unit
20MHz bandwidth (peak-to-peak value)		200		mV
When the two input voltages are normal and the voltage difference does not exceed the over-voltage or under-voltage alarm, the DC OK function is normal (the relay on), the two input LED indicators light on				
24V/20A		480		14/
48V/20A		960		W
	20MHz bandwidth (peak-to-peak value) When the two input voltages are normal and the voltage difference does not exceed the over-voltage or under-voltage alarm, the DC OK function is normal (the relay on), the two input LED indicators light on 24V/20A	Operating ConditionsMin.20MHz bandwidth (peak-to-peak value)When the two input voltages are normal and the voltage difference does not exceed the over-voltage or under-voltage alarm, the DC OK function is normal (the relay on), the two input LED indicators light on24V/20A	Operating ConditionsMin.Typ.20MHz bandwidth (peak-to-peak value)200When the two input voltages are normal and the voltage difference does not exceed the over-voltage or under-voltage alarm, the DC OK function is normal (the relay on), the two input LED indicators light on24V/20A480	Operating ConditionsMin.Typ.Max.20MHz bandwidth (peak-to-peak value)200When the two input voltages are normal and the voltage difference does not exceed the over-voltage or under-voltage alarm, the DC OK function is normal (the relay on), the two input LED indicators light on48024V/20A480

Note: "The "Tip and barrel method" is used for ripple and noise test, output parallel 47uF electrolytic capacitor and 0.1uF ceramic capacitor, please refer to AC-DC Converter Application Notes for specific information.



MORNSUN Guangzhou Science & Technology Co., Ltd.

# DC/DC Parallel Redundancy Module

# MORNSUN®

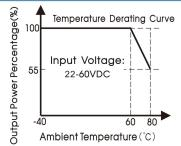
General S	Specifications						
Item		Operating Conditions		Min.	Тур.	Max.	Unit
Isolation Test	Input output - 🚢	Electric strength test for 1min., leak	age current < 2mA	1500			VAC
Insulation Resistance	Input output - 📥	At 500VDC		50			MΩ
Operating Temperature				-40		+80	•
Storage Temperature				-40		+85	°C
Storage Humidity		Non-condensing				95	%RH
Power Derating		Operating temperature derating	<b>+60</b> ℃ to +80℃	2.25			<b>%/</b> ℃
Safety Standard				Meet IEC/	EN/UL6236	B/EN61558/I	EN60335
Safety Certification				EN62368			
Safety Class				CLASSI			
MTBF		MIL-HDBK-217F@25°C		>1000,000 h			

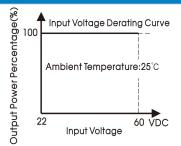
Mechanical Specifications		
Case Material	Metal (AL1100, SGCC)	
Dimensions	35.00 x 125.00 x 112.70 mm	
Weight	365g (Тур.)	
Cooling Method	Natural air cooling	

Electromagnetic C	Compatibility (EM	IC)	
Fachalana	CE	CISPR32/EN55032 CLASS B	
Emissions	RE	CISPR32/EN55032 CLASS B	
	ESD	IEC/EN 61000-4-2 Contact ±8KV/Air ±15KV	Perf. Criteria A
	RS	IEC/EN 61000-4-3 10V/m	perf. Criteria A
Immunity*	EFT	IEC/EN 61000-4-4 ±2KV	perf. Criteria A
	Surge	IEC/EN 61000-4-5 line to line $\pm$ 1KV/line to ground $\pm$ 2KV	perf. Criteria A
	CS	IEC/EN61000-4-6 10 Vr.m.s	perf. Criteria A

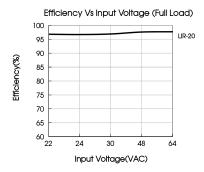
Note: \*For immunity test, please add AC-DC module at front of LIR-20 (Mornsun LI120/240/480 series products are recommended).

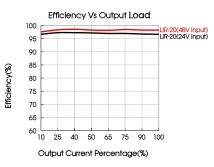
#### Product Characteristic Curve





Note: This product is suitable for applications using natural air cooling, for applications in closed environment please consult Mornsun FAE.





**MORNSUN®** 

#### MORNSUN Guangzhou Science & Technology Co., Ltd.

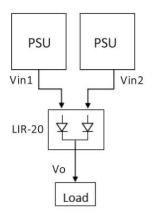
2020.05.29-A/0 Page 2 of 4

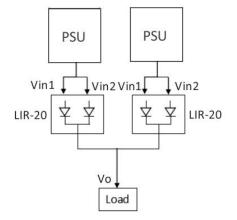
MORNSUN Guangzhou Science & Technology Co., Ltd. reserves the copyright and right of final interpretation

### **MORNSUN**<sup>®</sup>

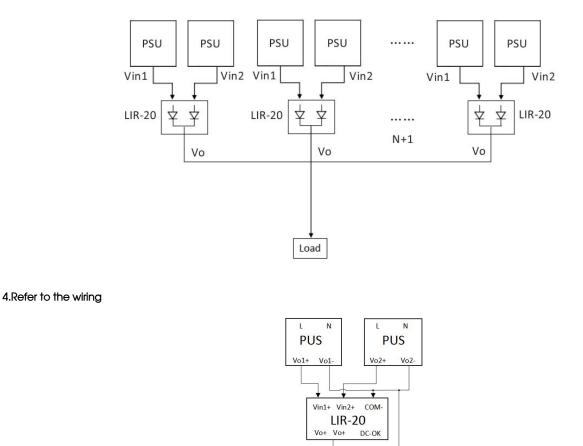
#### **Typical Application**

- 1. 1+1 Redundancy: Using 1 more PSU as the redundant unit.
- 2. Single Use: Connecting only one PSU to one LIR-20 module to reduce the stress of the diodes and hence increase the reliability.





#### 3. N+1 Redundancy: Using more PSUs as the redundant units to increase the reliability.



- Note: 1. Please add AC-DC module at front of LIR-20 (Mornsun LI120/240/480 series products are recommended);
  - 2. When the output is short circuited, the pre-stage AC-DC module short circuit protection will be triggered;

Load

3. This product cannot be used in parallel to increase power.



MORNSUN Guangzhou Science & Technology Co., Ltd.

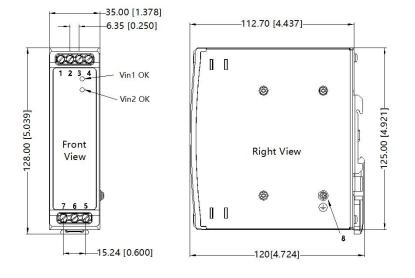
MORNSUN Guangzhou Science & Technology Co., Ltd. reserves the copyright and right of final interpretation

# DC/DC Parallel Redundancy Module

## **MORNSUN**<sup>®</sup>

#### **Dimensions and Recommended Layout**

THIRD ANGLE PROJECTION



Pin	-Out
Pin	Function
1	DC_OK
2	DC_OK
3	+Vo
4	+Vo
5	Vin1
6	Vin2
7	COM
8	- Ē

Note: Unit: mm[inch] Wire range: 26-10 AWG Tightening torque: Max 0.4 N·m Mounting rail: TS35, rail needs to connect safety ground General tolerances: ±1.00[±0.039]

#### Note:

1.For additional information on Product Packaging please refer to www.mornsun-power.com. Packaging bag number: 58220028;

2. Unless otherwise specified, parameters in this datasheet were measured under the conditions of Ta= $25^{\circ}$ C, humidity<75% RH with nominal input voltage and rated output load;

3. The ambient temperature derating of  $5^{\circ}$ /1000m is needed for operating altitude greater than 2000m;

4.All index testing methods in this datasheet are based on our company corporate standards;

5. In order to improve the efficiency at high input voltage, there will be audible noise generated, but it does not affect product performance and reliability;

6.We can provide product customization service, please contact our technicians directly for specific information;

7. Products are related to laws and regulations: see "Features" and "EMC";

8. Our products shall be classified according to ISO14001 and related environmental laws and regulations, and shall be handled by qualified units.

### Mornsun Guangzhou Science & Technology Co., Ltd.

Address: No. 5, Kehui St. 1, Kehui Development Center, Science Ave., Guangzhou Science City, Huangpu District, Guangzhou, P. R. ChinaTel: 86-20-38601850Fax: 86-20-38601272E-mail: sales@mornsun.cn

**MORNSUN®** 

MORNSUN Guangzhou Science & Technology Co., Ltd.

2020.05.29-A/0 Page 4 of 4

MORNSUN Guangzhou Science & Technology Co., Ltd. reserves the copyright and right of final interpretation