MORNSUN®

5W, AC-DC converter



FEATURES

- Ultra-wide 85 305VAC and 100 430VDC input voltage range
- Operating ambient temperature range: -40°C to +85°C
- Up to 81.5% efficiency
- No-load power consumption 0.1W
- 5000m altitude application
- Plastic case meets UL94V-0 flammability
- EMI performance meets CISPR32/EN55032 CLASS B, EN55014
- Design to meet IEC/UL/EN62368/EN60335/EN61558 standards

LD05-23BxxR2-M series AC-DC converters is one of Mornsun's compact size power converter. It features ultra-wide AC input and at the same time accepts DC input voltage, low power consumption, high efficiency, high reliability, reinforced isolation. It offers good EMC performance compliant to IEC/EN61000-4 and CISPR32/EN55032 and meets IEC/EN/UL62368/EN60335/EN61558 standards. The converters are widely used in industrial, power, home appliances, instrumentation, communication and civil applications. For extremely harsh EMC environment, we recommend using the application circuit show in Design Reference of this datasheet.

Selection Guide						
Certification	Part No.	Output Power	Nominal Output Voltage and Current	Efficiency at 230VAC (%) Typ.	Capacitive Load (uF) Max.	
	LD05-23B03R2-M	4.95W	3.3V/1500mA	71.5	4000	
	LD05-23B05R2-M	5.00W	5V/1000mA	77.5	3000	
	LD05-23B09R2-M	5.04W	9V/560mA	80.5	1200	
EN/IEC	LD05-23B12R2-M	5.04W	12V/420mA	80.5	1200	
	LD05-23B15R2-M	4.95W	15V/330mA	81.5	680	
	LD05-23B24R2-M	5.52W	24V/230mA	81.5	220	

Note: The product picture is for reference only. For details, please refer to the actual product.

Input Specifications					
Item	Operating Conditions	Min.	Тур.	Max.	Unit
Input Voltago Dango	AC input	85		305	VAC
Input Voltage Range	DC input	100		430	VDC
Input Frequency		47		63	Hz
Input Current	115VAC			0.13	
	230VAC			0.07	
	115VAC		15		A
Inrush Current	230VAC		30		
Leakage Current	277VAC/50Hz	0.25mA RMS Max.			
Built In Fuse		1A/300V, slow-blow			
Hot Plug		Unavailable			

Output Specifications					
Item	Operating Conditions	Min.	Тур.	Max.	Unit
Output Voltage Accuracy			±2		
Line Regulation	Full load		±0.3	±0.5	%
Load Regulation	0%-100% load		±0.5	±1.0	
Ripple & Noise*	20MHz bandwidth (peak-to-peak value)		50	100	mV
Stand-by Power Consumption	230VAC		0.1	0.15	W
Temperature Coefficient			±0.02		%/°C
Short Circuit Protection Hiccup, continuous, self-reco				over	
Over-current Protection		≥120%lo, self-recover			

MORNSUN®

MORNSUN Guangzhou Science & Technology Co., Ltd.

2024.10.19-A/1 Page 1 of 4

AC/DC Converter LD05-23BxxR2-M Series



Over-voltage Protection	3.3/5VDC output		≤7.5\	/DC		
	9VDC output		≤15VDC			
	12VDC output		≤16VDC			
	15VDC output		≤20VDC			
	24VDC output		≤30VDC			
Minimum Load		0			%	
11.1.1	115VAC input		18			
Hold-up Time	230VAC input		100		ms	

Note: *The "Tip and barrel method" is used for ripple and noise test, output parallel 10uF electrolytic capacitor and 1uF ceramic capacitor, please refer to AC-DC Converter Application Notes for specific information.

General Sp	oecifications						
Item		Operating Condition	Operating Conditions		Тур.	Max.	Unit
Isolation	Input-output	Electric Strength Test	for 1min.,	4000			VAC
Insulation Resistance	Input -output	At 500VDC	At 500VDC				MΩ
Operating Temp	oerature			-40		+85	۰C
Storage Temper	rature			-40		+105	۰C
Storage Humidi	ty					95	%RH
		Wave-soldering		260 ± 5℃; time: 5 - 10s			
Soldering Temp	erature	Manual-welding		360 ± 10°C; time: 3 - 5s			
Switching Frequ	iency		65				kHz
		+50℃ to +70℃		1.75			
Power Derating		+70℃ to +85℃		1.67			%/°C
		2000m - 5000m		0.67			%/Km
Safety Standard	t			IEC/EN/BS EN62368-1 safety approved; Design refer to UL62368-1, EN60335-1, EN61558-1			
Safety Class			CLASS II				
MTBF				MIL-HDBK-217F@25°C >1,080,000 h			1
Vibration			10 ~ 500Hz, 5G 10min./1cycle, period for 60min. Each along X, Y, Z axes			od for	
		0001/4.0	Ta: 25°C 100% load	>130x10 ³ h			
Designed Life		ZJUVAC	230VAC Ta: 50°C 100% load		>41x10 ³ h		

Mechanical Specifications				
Case Material	Black plastic, flame-retardant and heat-resistant (UL94V-0)			
Dimension	45.70 x 25.40 x 21.50 mm			
Weight	36g (Тур.)			
Cooling method Free air convection				

Electromagnetic Compatibility (EMC)					
	OF.	CISPR32/EN55032	CLASS B		
Emissions	CE	EN55014-1			
ETTISSIONS		CISPR32/EN55032	CLASS B		
	RE	EN55014-1			
		IEC/EN 61000-4-2 C	Contact ±6KV / Air ±8KV	perf. Criteria A	
	ESD	EN55014-2		perf. Criteria A	
Immunity		IEC/EN61000-4-3 1	IOV/m	perf. Criteria A	
	RS	EN55014-2		perf. Criteria A	
	EFT	IEC/EN61000-4-4 ±	±2KV	perf. Criteria A	

MORNSUN[®]

MORNSUN Guangzhou Science & Technology Co., Ltd.

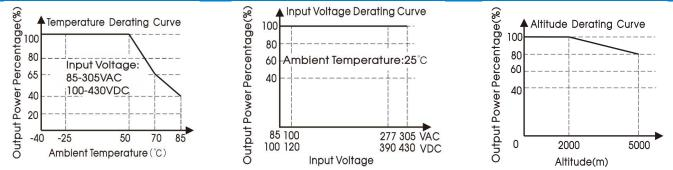
2024.10.19-A/1 Page 2 of 4

AC/DC Converter LD05-23BxxR2-M Series

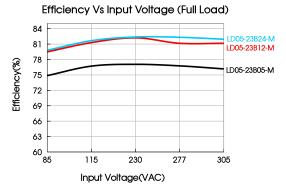
MORNSUN®

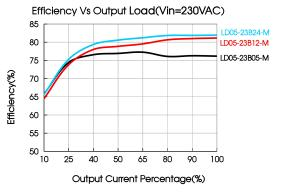
	IEC/EN61000-4-4 ±4KV (See Fig.2 for recommended circuit)	perf. Criteria A
	EN55014-2	Perf. Criteria A
	IEC/EN61000-4-5 line to line ±1KV	perf. Criteria A
Surge	IEC/EN61000-4-5 line to line ±2KV (See Fig.2 for recommended circuit)	perf. Criteria A
	EN55014-2	Perf. Criteria A
-	IEC/EN61000-4-6 10Vr.m.s	perf. Criteria A
CS	EN55014-2	perf. Criteria A
Voltage dip, short	IEC/EN61000-4-11 0%, 70%	perf. Criteria B
interruption and voltage variation	EN55014-2	Perf. Criteria B

Product Characteristic Curve



Note: This product is suitable for applications using natural air cooling; for applications in closed environment please consult Mornsun FAE.





Design Reference

1. Typical application

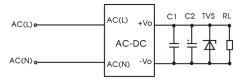


Fig. 1: Typical circuit diagram

Part No.	C1	C2	TVS
LD05-23B03R2-M		220uF/16V	SMBJ7.0A
LD05-23B05R2-M		220uF/16V	SMBJ7.0A
LD05-23B09R2-M		100uF/25V	SMBJ12A
LD05-23B12R2-M	1uF/50V	100uF/25V	SMBJ20A
LD05-23B15R2-M		100uF/25V	SMBJ20A
LD05-23B24R2-M		100uF/35V	SMBJ30A

Output Filter Components:

We recommend using an electrolytic capacitor with high frequency, and low ESR rating for C2 (refer to manufacture's datasheet). Choose a capacitor voltage rating with at least 20% margin, in other words not exceeding 80%. C1 is a ceramic capacitor used for filtering high-frequency noise and TVS is a recommended suppressor diode to protect the application in case of a converter failure.



MORNSUN Guangzhou Science & Technology Co., Ltd.

2024.10.19-A/1 Page 3 of 4



2. EMC compliance recommended circuit

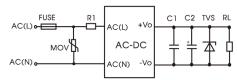
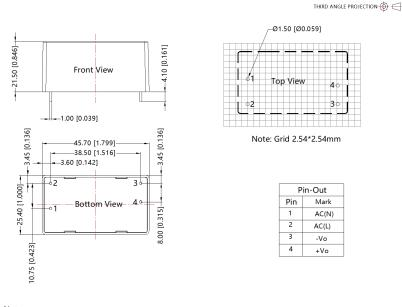


Fig. 2: EMC application circuit with higher requirements

Component	Recommended value
FUSE	2A/300V, slow-blow, required
MOV	S14K350
R1	12 \Omega / 3W (wire-wound resistor, required)

3. For additional information please refer to application notes on <u>www.mornsun-power.com</u>.

Dimensions and Recommended Layout



Note: Unit: mm[inch] Pin diameter tolerances: ±0.10[±0.004] General tolerances: ±0.50[±0.020]

Note:

- 1. For additional information on Product Packaging please refer to www.mornsun-power.com. Packaging bag number: 58220011;
- 2. If the product is not operated within the required load range, the product performance cannot be guaranteed to comply with all parameters in the datasheet;
- 3. Unless otherwise specified, parameters in this datasheet were measured under the conditions of Ta=25°C, humidity<75% with nominal input voltage and rated output load;
- 4. All index testing methods in this datasheet are based on our company corporate standards;
- 5. We can provide product customization service, please contact our technicians directly for specific information;
- 6. Products are related to laws and regulations: see "Features" and "EMC";
- 7. Our products shall be classified according to ISO14001 and related environmental laws and regulations, and shall be handled by qualified units.

Mornsun Guangzhou Science & Technology Co., Ltd.

Address: No. 8 Nanyun 4th Road,	Huangpu District, Guangzhou, Chi	na
Tel: 86-20-38601850	Fax: 86-20-38601272	E-mail: info@mornsun.cn

www.mornsun-power.com

MORNSUN[®]

MORNSUN Guangzhou Science & Technology Co., Ltd.

2024.10.19-A/1 Page 4 of 4