2W, Fixed input voltage, 5000VAC or 6000VDC isolated FEATURES & unregulated dual/single output













€ Report

Patent Protection UK Report BS EN 60601-1

RoHS

- High efficiency up to 84%
- The leakage current < 2µA
- Isolation Capacitance as low as 4pF
- Creepage & Clearance Distance > 8mm
- Reinforced insulation, Isolation voltage: 5000VAC or 6000VDC
- Operating ambient temperature range: -40°C to +105°C
- Continuous short circuit protection
- Meet IEC60601 standards

G_WS-2WR3 & H_WS-2WR3 series meet reinforced insulation requirements. They are specially designed for applications where require compact size, high isolation, low isolation capacitor and low leakage current power. They are widely used in medical, electricity, IGBT driver and so on. They are suitable for:

- 1. Where the voltage of the input power supply is stable (voltage variation: $\pm 10\% Vin$);
- 2. Where isolation is necessary between input and output (isolation voltage ≤5000VAC or 6000VDC);
- 3. Where do not has high requirement of line regulation and the ripple & noise of the output voltage;

Such as, medical collection isolation, high voltage collection circuit and IGBT drive circuit.

		Input Voltage (VDC)	Input Voltage (VDC) Output		Full Load	Capacitive
Certification	Part No.	Nominal (Range)	Voltage (VDC)	Current (mA) Max./Min.	Efficiency (%) Min./Typ.	Load(µF)* Max.
	G1205WS-2WR3		±5	±200/±20	76/80	1000
	G1209WS-2WR3		±9	±111/±11	78/82	470
	G1212WS-2WR3		±12	±83/±9	79/83	220
	G1215WS-2WR3	12	±15	±67/±7	80/84	220
	H1205WS-2WR3	(10.8-13.2)	5	400/40	76/80	1000
	H1209WS-2WR3		9	222/22	78/82	680
	H1212WS-2WR3		12	167/17	80/84	470
	H1215WS-2WR3		15	133/14	80/84	470
	G1505WS-2WR3		±5	±200/±20	74/78	1000
	G1509WS-2WR3	15 (13.5-16.5)	±9	±111/±11	76/80	470
ENI/DO ENI	G1515WS-2WR3		±15	±67/±7	76/80	220
EN/BS EN	H1505WS-2WR3		5	400/40	76/80	1000
	H1515WS-2WR3		15	133/14	79/83	470
	G2405WS-2WR3		±5	±200/±20	75/79	1000
	G2409WS-2WR3		±9	±111/±11	77/81	470
	G2412WS-2WR3		±12	±83/±9	78/82	220
	G2415WS-2WR3		±15	±67/±7	77/81	220
	H2405WS-2WR3	24 (21.6-26.4)	5	400/40	75/79	2200
	H2409WS-2WR3	(21.0 20.4)	9	222/22	77/81	680
	H2412WS-2WR3		12	167/17	78/82	470
	H2415WS-2WR3		15	133/14	80/84	470
	H2424WS-2WR3		24	83/9	80/84	220

MORNSUN®

MORNSUN Guangzhou Science & Technology Co., Ltd.

Input Specifications					
Item	Operating Conditions	Min.	Тур.	Max.	Unit
	12V input		210/15	220/	mA
Input Current (full load/no-load)	15V input		167/15	176/	
	24V input		106/15	111/	
	12V input	-0.7	-	18	VDC
Surge Voltage (1sec. max.)	15V input	-0.7	-	21	
	24V input	-0.7	-	30	
Reflected Ripple Current*			200	-	mA
Input Filter			Capacit	ance filter	
Hot Plug			Unav	ailable	
Note: * Refer to DC-DC Converter App	lication notes for detailed description of reflected ripple current test r	method.			

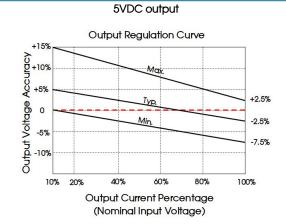
Output Specifications						
Item	Operating Conditions		Min.	Тур.	Max.	Unit
Output Voltage Accuracy			See	output regu	lation curv	e(Fig. 1)
Linear Regulation	Input voltage change: ±1%		-	_	1.2	_
Local Domination	10%-100% load 5V output Other output	5V output	-		20	%
Load Regulation		Other output			15	
Dinnle 9: Noise*	COM ALIE IS and all deliber	5V output	-	100	150	m)/n n
RIPPIE & NOISE	Ripple & Noise* 20MHz bandwidth			80	120	mVp-p
Temperature Coefficient	100% full load		-	±0.02		%/℃
Output Short Circuit Protection			(Continuous,	self-recove	ery
Note: *The "parallel cable" method i	s used for Ripple and Noise test, please	refer to DC-DC Converter App	olication Notes	for specific i	nformation.	

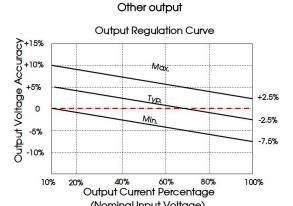
	0 11 0 111		_		
Item	Operating Conditions	Min.	Тур.	Max.	Unit
Isolation	Input-output, with the test time of 1 minute, the leakage	5000	-		VAC
locianori	current < 1mA	6000			VDC
Leakage Current*	250VAC, 50/60Hz			2	μA
Insulation Resistance	Input-output, isolation voltage 500VDC	1000			M Ω
Isolation Capacitance	Input-output, 100kHz/0.1V		4		pF
Operating Temperature	Derating when operating temperature ${\geqslant}85^{\circ}{\circ}$ (see Fig. 2)	-40		+105	
Storage Temperature		-55		+125	
Case Temperature Rise	Ta=25°C		25		°C
Pin Soldering Resistance Temperature	Welding spot is 1.5mm away from the casing, 10 seconds			300	
Storage Humidity	Non-condensing	5		95	%RH
Switching Frequency	100% load, nominal input voltage		200		kHz
MTBF	MIL-HDBK-217F@25°C	19360			k hours
Creepage & Clearance Distance		8			mm
Operating altitude				5000	m

Mechanical Spec	Mechanical Specifications			
Case Material	Black plastic; flame-retardant and heat-resistant (UL94V-0)			
Dimensions	19.50 x 9.80 x 12.50 mm			
Weight	4.0g(Typ.)			
Cooling Method	Free air convection			

Electrom	Electromagnetic Compatibility (EMC)					
Emissions	6 F	Others	CISPR32/EN55032 CLASS B (see Fig. 4 for recommended circuit) EN60601-1-2/CISPR 11 GROUP1 CLASS B (see Fig. 4 for recommended circuit)			
	CE	G15_WS-2WR3, G24_WS-2WR3	CISPR32/EN55032 CLASS A (see Fig. 4 for recommended circuit) EN60601-1-2/CISPR 11 GROUP1 CLASS A (see Fig. 4 for recommended circuit)			
	RE	Others	CISPR32/EN55032 CLASS B (see Fig. 4 for recommended circuit) EN60601-1-2/CISPR 11 GROUP1 CLASS B (see Fig. 4 for recommended circuit)			
	KE	G15_WS-2WR3, G24_WS-2WR3	CISPR32/EN55032 CLASS A (see Fig. 4 for recommended circuit) EN60601-1-2/CISPR 11 GROUP1 CLASS A (see Fig. 4 for recommended circuit)			
Immunity	ESD		EN60601-1-2 (IEC/EN61000-4-2) Air ±15kV, Contact ±8kV perf. Criteria B			

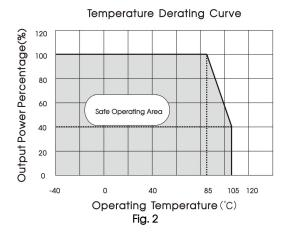
Typical Characteristic Curves





(Nominal Input Voltage)

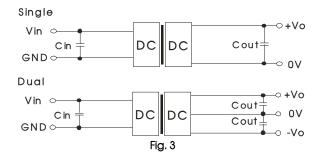
Fig. 1



Design Reference

1. Typical application

If it is required to further reduce input and output ripple, a filter capacitor can be connected to the input and output terminals, see Fig.3. Moreover, choosing suitable filter capacitor is very important, start-up problems may be caused by too large capacitance. To ensured the modules running well, the recommended capacitive load values as shown in Table 1.



MORNSUN®

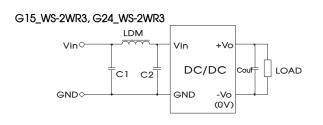
MORNSUN Guangzhou Science & Technology Co., Ltd.

Table 1: Recommended in	outpu	ut capacitor values

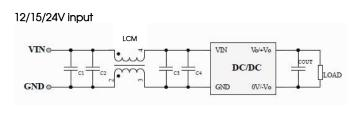
Vin	Cin	Single Vout	Cout	Dual Vout	Cout
12VDC	10µF/25V	5VDC	10µF/16V		
15VDC	4.7µF/25V	9VDC	10µF/16V	±5/±9VDC	4.7µF/16V
24VDC	2.2µF/50V	12VDC	2.2µF/25V	±12/±15VDC	1µF/25V
		15VDC	1µF/25V		
-	-	24VDC	0.47µF/50V		

2. EMC compliance circuit

EMC recommended circuit value table (Table 2)



Input voltage		G15_WS-2WR3, G24_WS-2WR3	
C1/C2 Emissions Cout	C1/C2	4.7µF /50V	
	Cout	Refer to the Cout in table 1	
	LDM	22µH	



Input voltage 12/15/24VDC C1/C2 4.7µF /50V H2424WS-2WR3 100µF /50V C3 4.7µF /50V Other output H2424WS-2WR3 **Emissions** C4 4.7µF /50V Other output COUT Refer to the Cout in table 1 22µH(Nickel zinc LCM inductance)

Fig. 4

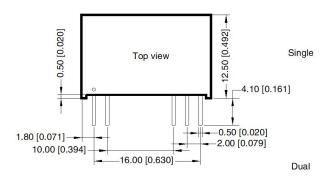
3. Minimum Output Load Requirement

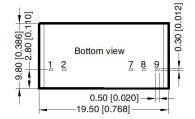
For a reliable and efficient operation of the converter, the minimum load should never be less than 10% of the rated output load. If the total required output power is below 10%, a parallel bleeding resistor is required on the output, ensuring that the sum of the power consumption is always maintained at 10% minimum.

4. For additional information, please refer to DC-DC converter application notes on www.mornsun-power.com

Dimensions and Recommended Layout

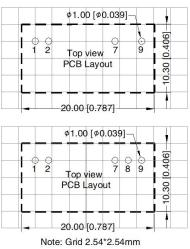






Note:

Unit: mm[inch] Pin section tolerances: ± 0.10[± 0.004] General tolerances: $\pm 0.50[\pm 0.020]$



Pin-Out					
Pin	Single	Dual			
1	Vin	Vin			
2	GND	GND			
7	OV	-Vo			
8	No Pin	0V			
9	+Vo	+Vo			

Notes:

- 1. For additional information on Product Packaging please refer to www.mornsun-power.com. Packaging bag number: 58200013;
- If the product is not operated within the required load range, the product performance cannot be guaranteed to comply with all parameters in the datasheet;
- The maximum capacitive load offered were tested at input voltage range and full load;
- Unless otherwise specified, parameters in this datasheet were measured under the conditions of Ta=25°C, humidity<75%RH, operating altitude within 2000m, with nominal input voltage and rated output load;
- All index testing methods in this datasheet are based on our company corporate standards;
- We can provide product customization service, please contact our technicians directly for specific information;
- Products are related to laws and regulations: see "Features" and "EMC";
- Our products shall be classified according to ISO14001 and related environmental laws and regulations, and shall be handled by qualified units.

MORNSUN Guangzhou Science & Technology Co., Ltd.

Address: No. 8, Nanyun 4th Road, Huangpu District, Guangzhou, China

Tel: 86-20-38601850 Fax: 86-20-38601272 E-mail: info@mornsun.cn www.mornsun-power.com

MORNSUN®

MORNSUN Guangzhou Science & Technology Co., Ltd.