1W isolated DC-DC converter
Fixed input voltage, unregulated single output









FEATURES

- Continuous short-circuit protection
- Operating ambient temperature range: -40° to $+105^{\circ}$
- High efficiency up to 81%
- Compact SMD package
- I/O isolation test voltage 3k VDC
- Industry standard pin-out

F_T-R3 series are specially designed for applications where an isolated voltage is required in a distributed power supply system. They are suitable for: pure digital circuits, low frequency analog circuits, relay-driven circuits and data switching circuits.

Selection Guide									
		Input Voltage (VDC)	O	output	Full Load	Capacitive Load(µF) Max.			
Certification	Part No.	Nominal (Range)	Voltage (VDC)	Current(mA) Max./Min.	Efficiency (%) Min./Typ.				
	F0505T-W2R3		5	50/5	60/66	1000			
	F0505T-W75R3	5	5	150/15	70/74	1000			
-	F0505T-1WR3	(4.5-5.5)	5	200/20	76/80	1000			
	F0509T-1WR3		9	111/11	77/81	680			

Input Specifications							
Item	Operating Conditions	Min.	Тур.	Max.	Unit		
Input Current (full load / no-load)	5VDC output		251/	264/15			
	9VDC output		247/	260/25	mA		
Reflected Ripple Current*			15	_			
Surge Voltage (1sec. max.)		-0.7		9	VDC		
Input Filter		Capacitance filter					
Hot Plug		Unavailable					
Note: * Reflected ripple current tes	ting method please see DC-DC Converter Application Notes for	or specific operc	ition.				

ltem	Operating Condition	Operating Conditions			Max.	Unit	
Voltage Accuracy				See output regulation curve(Fig. 1)			
Linear Regulation	Input voltage chang	Input voltage change: ±1%			±1.2		
Load Regulation	10%-100% load	5VDC output			15	%	
		9VDC output			10		
Ripple & Noise*	20MHz bandwidth			50	75	mVp-p	
Temperature Coefficient	Full load	Full load		±0.02		%/℃	
Short-circuit Protection				Continuous, self-recovery			

General Specifications								
Item	Operating Conditions	Min.	Тур.	Max.	Unit			
Isolation	Input-output electric strength test for 1 minute with a leakage current of 1mA max.	3000	_		VDC			
Insulation Resistance	Input-output resistance at 500VDC	1000			ΜΩ			

MORNSUN®

MORNSUN Guangzhou Science & Technology Co., Ltd.



Isolation Capacitance	Input-output capacitance at 100kHz/0.1V		20		рF
Operating Temperature	Derating when operating temperature \geq 100 $^{\circ}$ C, (see Fig. 2)	-40	_	105	
torage Temperature		-55		125	$^{\circ}$
Case Temperature Rise	te Temperature Rise Ta=25 $^{\circ}$ C		25		
Storage Humidity	umidity Non-condensing			95	%RH
Reflow Soldering Temperature*		Peak temp.: over 217°C	≤245 ℃, maxi	mum duratio	n time≤60s
Switching Frequency	Full load, nominal input voltage	-	300		kHz
MTBF	MIL-HDBK-217F@25℃	3500	-		k hours
Moisture Sensitivity Level (MSL) IPC/JEDEC J-STD-020D.1 Level 1					
Note: * For actual application, please	e refer to IPC/JEDEC J-STD-020D.1.				

Mechanical Specifications					
Case Material	Black plastic; flame-retardant and heat-resistant (UL94-V0)				
Dimensions	15.24 x 11.40 x 7.25 mm				
Weight	1.3g(Typ.)				
Cooling Method	Free air convection				

Electromagnetic Compatibility (EMC)						
Emissions	CE	CISPR32/EN55032 CLASS B (see Fig. 4 for recommended circuit)				
Emissions	RE	CISPR32/EN55032 CLASS B (see Fig. 4 for recommended circuit)				
Immunity	ESD	IEC/EN61000-4-2 Air ±8kV , Contact ±6kV perf. Criteria B				

Typical Characteristic Curves

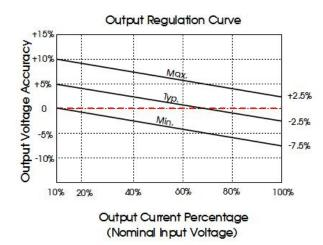


Fig. 1

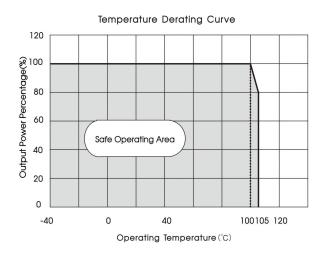


Fig. 2



Design Reference

1. Typical application circuit

Input and/or output ripple can be further reduced, by connecting a filter capacitor from the input and/or output terminals to ground as shown in Fig.3.

Choosing suitable filter capacitor values is very important for a smooth operation of the modules, particularly to avoid start-up problems caused by capacitor values that are too high. For recommended input and output capacitor values refer to Table 1.

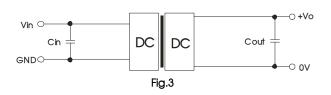


Table 1: Recommended input and output capacitor values

Vin	Cin	Vo	Cout		
5VDC	4 7E/14\/	, 5VDC 10µF/16			
	4.7µF/16V	9VDC	4.7µF/16V		

2. EMC compliance circuit

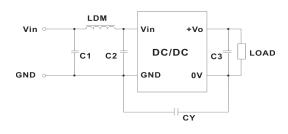


Table 2: EMC recommended circuit value table

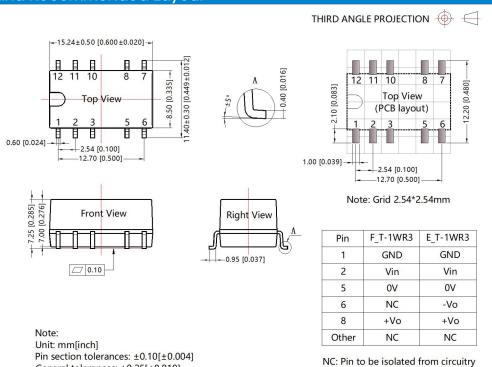
	C1/C2	4.7µF /50V					
Emissions	C3/C4	Refer to the Cout in table 1					
	LDM	6.8µH					

Fig. 4

3. For additional information, please refer to DC-DC converter application notes on www.mornsun-power.com

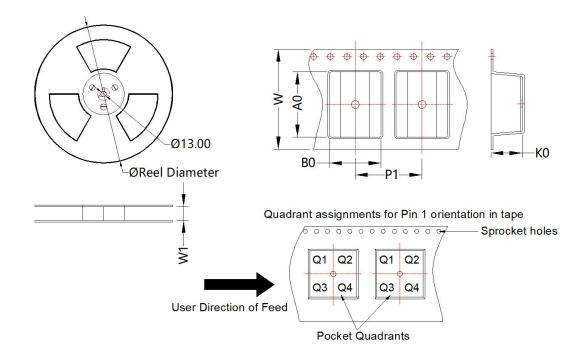
Dimensions and Recommended Layout

General tolerances: ±0.25[±0.010]





Tape and Reel Info



Device	Package Type	Pin	SPQ	Reel Diameter (mm)	Reel Width W1 (mm)	A0 (mm)	B0 (mm)	K0 (mm)	P1 (mm)	W (mm)	Pin1 Quadrant
E_T-1WR3	SMD	10	500	330.0	24.5	15.64	12.4	7.45	16.0	24.0	Q1
F_T-1WR3	SMD	10	500	330.0	24.5	15.64	12.4	7.45	16.0	24.0	Q1

Notes:

- For additional information on Product Packaging please refer to <u>www.mornsun-power.com</u>. Tube Packaging bag number: 58210023, Roll Packaging bag number: 58210034;
- If the product is not operated within the required load range, the product performance cannot be guaranteed to comply with all parameters in the datasheet;
- 3. The maximum capacitive load offered were tested at input voltage range and full load;
- Unless otherwise specified, parameters in this datasheet were measured under the conditions of Ta=25°C, humidity<75%RH with nominal input voltage and rated output load;
- 5. All index testing methods in this datasheet are based on our company corporate standards;
- 6. We can provide product customization service, please contact our technicians directly for specific information;
- 7. Products are related to laws and regulations: see "Features" and "EMC";
- Our products shall be classified according to ISO14001 and related environmental laws and regulations, and shall be handled by qualified units.

MORNSUN Guangzhou Science & Technology Co., Ltd.

Address: No. 5, Kehui St. 1, Kehui Development Center, Science Ave., Guangzhou Science City, Huangpu District, Guangzhou, P. R. China Tel: 86-20-38601850 Fax: 86-20-38601272 E-mail: info@mornsun.cn www.mornsun-power.com

MORNSUN®

MORNSUN Guangzhou Science & Technology Co., Ltd.