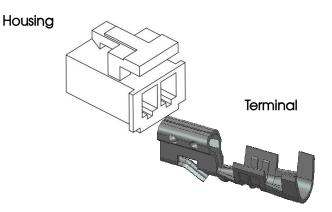
Product model: PJA-006; PJA-007



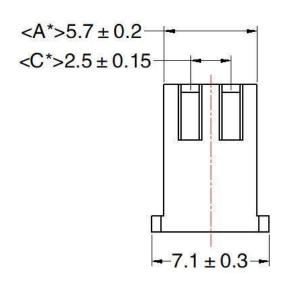
Suitable for product

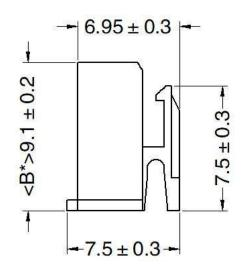
LM150-12M	LMF320-20BXX	LOF350-20BXX
LM350-10BXX	LMF320-23BXX	LIF480-10BXX
LM350-11BXX	LMF450-20BXX	PV15-29BXX
LM350-12BXX	LMF500-20BXX	PV1000-27BXX
LM450-12BXX	LMF500-10J	PV1400-17BXX
LM600-12BXX	LMF750-12BXX	DPS-PS115
LMF150-10BXX	LMF1000-20BXX	

Product Size

1. Model: PJA-006 (Housing)





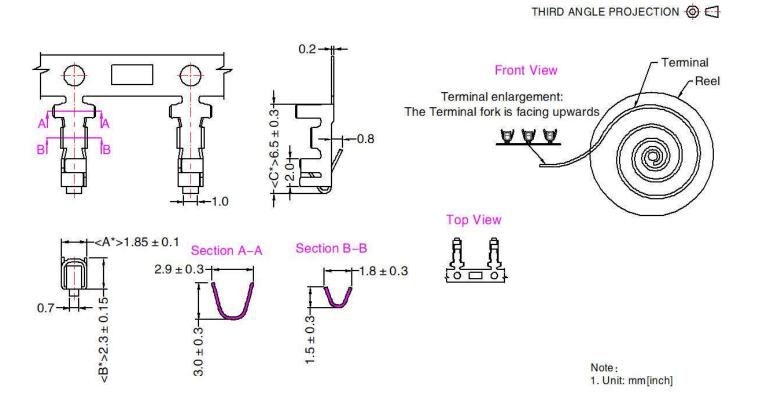


Note:

1. Unit: mm[inch]

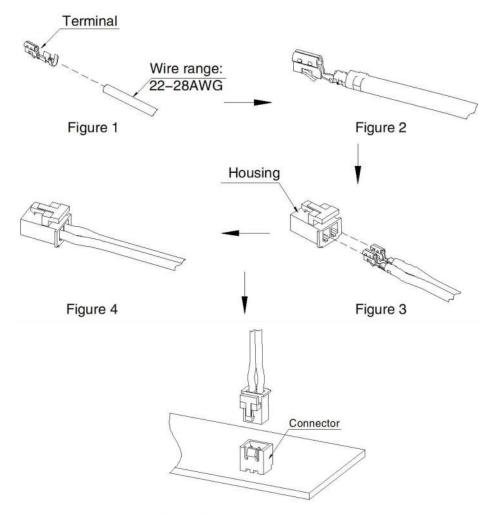


2. Model: PJA-007 (Terminal)





Installation Method



Installation Method:

- 1: Crimp the wire and terminal together with crimping pliers, as shown in Figure 1/2.
- 2: Insert the crimped terminal into the housing, as shown in Figure 3/4.
- 3: The assembled housing can be inserted into the connector, as shown in Figure 5.

Note:

- 1. For additional information on Product Packaging please refer towww.mornsun-power.com. PJA-006 Packaging bag number: 58220242, PJA-007 Packaging bag number: 58220243;
- 2. All index testing methods in this datasheet are based on our company corporate standards;
- 3. We can provide product customization service, please contact our technicians directly for specific information;
- Our products shall be classified according to ISO14001 and related environmental laws and regulations, and shall be handled by qualified units.

Mornsun Guangzhou Science & Technology Co., Ltd.

Address: No. 5, Kehui St. 1, Kehui Development Center, Science Ave., Guangzhou Science City, Huangpu District, Guangzhou, P. R. China Tel: 86-20-38601850 Fax: 86-20-38601272 E-mail: info@mornsun.cn www.mornsun-power.com

MORNSUN®

州金升昍科技有跟公司